


STUDY PROTOCOL

Open Access



A stepped-wedge randomised-controlled trial assessing the implementation, impact and costs of a prospective feedback loop to promote appropriate care and treatment for older patients in acute hospitals at the end of life: study protocol

Xing J. Lee^{1,2*} , Alison Farrington^{1,2}, Hannah Carter^{1,2}, Carla Shield^{1,2}, Nicholas Graves³, Steven M. McPhail^{1,2}, Gillian Harvey^{1,2,4}, Ben P. White⁵, Lindy Willmott⁵, Magnolia Cardona^{6,7}, Ken Hillman⁸, Leonie Callaway^{9,10,11} and Adrian G. Barnett^{1,2}

Abstract

Background: Hospitalisation rates for the older population have been increasing with end-of-life care becoming a more medicalised and costly experience. There is evidence that some of these patients received non-beneficial treatment during their final hospitalisation with a third of the non-beneficial treatment duration spent in intensive care units. This study aims to increase appropriate care and treatment decisions and pathways for older patients at the end of life in Australia. This study will implement and evaluate a prospective feedback loop and tailored clinical response intervention at three hospitals in Queensland, Australia.

(Continued on next page)

* Correspondence: xj.lee@qut.edu.au

¹Faculty of Health, School of Public Health and Social Work, Queensland University of Technology (QUT), Kelvin Grove, Queensland, Australia

²Australian Centre for Health Services Innovation, Queensland University of Technology (QUT), Kelvin Grove, Queensland, Australia

Full list of author information is available at the end of the article



© The Author(s). 2020 **Open Access** This article is licensed under a Creative Commons Attribution 4.0 International License, which permits use, sharing, adaptation, distribution and reproduction in any medium or format, as long as you give appropriate credit to the original author(s) and the source, provide a link to the Creative Commons licence, and indicate if changes were made. The images or other third party material in this article are included in the article's Creative Commons licence, unless indicated otherwise in a credit line to the material. If material is not included in the article's Creative Commons licence and your intended use is not permitted by statutory regulation or exceeds the permitted use, you will need to obtain permission directly from the copyright holder. To view a copy of this licence, visit <http://creativecommons.org/licenses/by/4.0/>. The Creative Commons Public Domain Dedication waiver (<http://creativecommons.org/publicdomain/zero/1.0/>) applies to the data made available in this article, unless otherwise stated in a credit line to the data.

(Continued from previous page)

Methods: A stepped-wedge cluster randomised trial will be conducted with up to 21 clinical teams in three acute hospitals over 70 weeks. The study involves clinical teams providing care to patients aged 75 years or older, who are prospectively identified to be at risk of non-beneficial treatment using two validated tools for detecting death and deterioration risks. The intervention's feedback loop will provide the teams with a summary of these patients' risk profiles as a stimulus for a tailored clinical response in the intervention phase. The Consolidated Framework for Implementation Research will be used to inform the intervention's implementation and process evaluation. The study will determine the impact of the intervention on patient outcomes related to appropriate care and treatment at the end of life in hospitals, as well as the associated healthcare resource use and costs. The primary outcome is the proportion of patients who are admitted to intensive care units. A process evaluation will be carried out to assess the implementation, mechanisms of impact, and contextual barriers and enablers of the intervention.

Discussion: This intervention is expected to have a positive impact on the care of older patients near the end of life, specifically to improve clinical decision-making about treatment pathways and what constitutes appropriate care for these patients. These will reduce the incidence of non-beneficial treatment, and improve the efficiency of hospital resources and quality of care. The process evaluation results will be useful to inform subsequent intervention implementation at other hospitals.

Trial registration: Australia New Zealand Clinical Trial Registry (ANZCTR), [ACTRN12619000675123p](https://www.anzctr.org.au/Trial/Registration/TrialReview.aspx?id=369147) (approved 6 May 2019),

Keywords: End-of-life care, Geriatrics, High-risk, older population, Risk assessment, Intensive care, Medical futility, Non-beneficial treatment, Prospective feedback loop intervention, Stepped-wedge cluster randomised trial

Background

The older population is increasing worldwide as a result of longer life expectancy and lowered fertility rates [1]. Older persons typically have increased frailty, chronic health conditions and multiple morbidities [2, 3]. While health care use and expenditure in this population is variable, health care expenditure is markedly higher at the end of life [2, 4].

There are challenges to caring for this older population in acute care settings. Specifically, clinicians, patients and families grapple with tensions between the limits of medicine, subjective judgements about beneficence, and economic and clinical imperatives to provide appropriate and quality patient care [5]. Clinicians providing end-of-life care, who are often tasked with preparing patients and families for a transition to palliative and supportive care pathway [6], frequently experience barriers to these discussions [7, 8]. This leads to an increase in non-beneficial treatment, causes moral distress to clinicians, and prolongs or increases patient suffering [9]. A systematic review of 38 international studies found 33 to 38% of patients received non-beneficial treatment at the end of life [10].

These barriers have been broadly categorised as arising from clinician factors, hospital factors and patient factors [7, 11–14]. Addressing these factors is challenging, especially in large, complex acute care settings. Evidence exists for interventions to reduce non-beneficial treatment outside of acute hospitals [15–18], and an intervention study has been done in the Intensive Care Unit (ICU) setting in the United States [19]. There is no published

research in Australia evaluating an intervention to reduce non-beneficial treatment at the end of life in hospitals.

As with other developed countries, Australia's health care system faces urgent challenges from an ageing population. This population is more likely to be hospitalised than in the past, with hospitalisation rates for people aged over 85 years increasing by 35% for women and 48% for men in the decade to 2011 [20]. The end-of-life phase in Australia is becoming an increasingly medicalised experience with 54% of deaths occurring in hospital [21]. A retrospective study [22] of three Australian hospitals in 2012 identified 12.1% (range 6.0 to 19.3%) of end-of-life admissions received non-beneficial treatment. These admissions received non-beneficial treatment for an average of 15 days including 5 days spent in the ICU. This same study estimated an annual national health system cost of \$A153 million due to non-beneficial bed days.

The Intervention for Appropriate Care and Treatment (InterACT) study will implement a prospective, tailored feedback loop intervention in three acute hospitals in Queensland, Australia. We will evaluate whether the intervention improves care outcomes for older patients, specifically to increase appropriate care and treatment pathways, and reduce the incidence of non-beneficial treatments. This study will use two validated tools concurrently to prospectively identify patients at the end of life where curative and life-sustaining interventions may be non-beneficial. The Criteria for Screening and Triaging to Appropriate aLternative Care (CriSTAL) tool was

developed to identify elderly patients in the last months of life [23–25]. The Supportive and Palliative Care Indicators Tool (SPICT™) can be used to identify patients at risk of deteriorating and dying [26] with recent studies reporting an association between a SPICT-positive result and one-year mortality [27, 28].

Patient screening with both tools will be the first step in the prospective feedback loop intervention. Providing feedback to clinical teams aims to increase clinician awareness of their patients' risk profile, directly addressing some of the known clinician and hospital factors for non-beneficial treatment [29–31]. A tailored clinical response to this information will be determined and implemented by the clinical teams, with support from a hospital executive advisory group.

The primary objective of the study is to determine the impact of a tailored clinical team feedback loop intervention on outcomes related to appropriate care and treatment at the end of life. The extent of change in health service use and costs will also be estimated. A second objective is to conduct a process evaluation to assess implementation, mechanisms of impact, and contextual barriers and enablers of the feedback loop intervention.

Methods/design

Study design

This is a randomised controlled trial using a multi-centre stepped-wedge randomised design (Fig. 1). Five stages will be sequentially rolled-out across the three hospitals over 70 weeks: site preparation; usual care exposure; intervention establishment; intervention exposure; and post-intervention. The timing of the one-way crossover from usual care to intervention establishment will be randomly allocated.

Study setting and population

This trial will be undertaken at three large, acute Queensland teaching hospitals. We will aim to enrol seven clinical teams at each hospital. In consultation with the local hospitals' executive advisory group, we

will purposively sample from acute-care clinical teams and medically-oriented clinical specialities that have a regular number of patient admissions ≥ 75 years. This supports trialling the intervention in clinical teams that routinely have an older patient population who are more likely to receive non-beneficial treatment.

For inclusion, clinical teams must:

- be an established clinical team unit or specialty that routinely admits patients within the hospital
- include at least one nominated lead specialist consultant
- include at least one registrar and affiliated clinical nurse consultant or nurse unit manager
- have a clinical team structure and admission pattern typical of the hospital
- have a consistent history of admitting patients aged 75 years or over during the previous year
- participate in an information session with the project team.

Excluded clinical teams will additionally include those already implementing interventions or initiatives related to reducing non-beneficial treatments for older patients, and those from the emergency department, any Intensive Care Units (ICUs), mental health units, and non-acute care. The excluded specialities likely have different clinical and treatment focus which would require a different implementation plan.

At each hospital, enrolled clinical teams, executive advisory group members and site study team members will be recruited for the process evaluation. Site study team members will include hospital employees who have a role in supporting the implementation of the trial or in data collection, as determined in the site preparation phase, and may include the nurse auditor, site coordinator, and palliative care team.

Intervention

The study intervention (InterACT) is a prospective feedback loop to clinical teams with tailored clinical

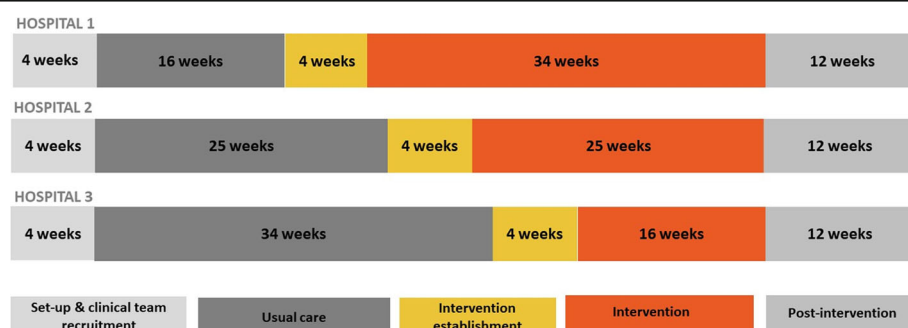


Fig. 1 Stepped-wedge study design in three hospitals with seven teams per hospital for the InterACT trial

response, based on the outcomes of a patient record review (or screening) process using the CriSTAL and SPIC T tools. The intervention process is shown in Fig. 2.

For the purpose of this study, patients are considered to be in the at-risk population if they were identified to be *high-risk CriSTAL* and *SPIC T-positive*. Patients are classified as *high-risk CriSTAL* (at high risk of death within 3 months) if they have a CriSTAL score of 6 or greater. Patients with a SPIC T general indicator score of 2 or greater are considered *SPIC T-positive* (presence of indicators of potential deterioration within 12 months).

Site based trained auditors will review patient records of new admissions to participating clinical team twice weekly to identify patients in the at-risk population. Record review data will be collected using an electronic form in REDCap [32].

The feedback loop

In the intervention exposure phase, the study team will provide feedback based on the record review results to individual clinical team nominees after each screening episode. The study team will develop computer scripts to automate the processes of exporting the data from REDCap into R [33], processing the data and generating the feedback report. The project manager will provide the feedback report to clinical team nominees in an agreed format. The feedback report process includes email, text or database log-in (or a combination of).

This feedback is intended to flag that a patient is in the at-risk population, and to act as a stimulus to review patient care activities and pathways [30, 34]. Clinician expertise and autonomy will not be questioned in the feedback, nor will judgements be made about the likelihood of non-beneficial treatment. Examples of potential clinician response to the feedback include palliative care referral, multidisciplinary team review, advance care planning consultation, and patient/family meetings.

Implementation framework

We will use the Consolidated Framework for Implementation Research (CFIR) [35] to inform the implementation and process evaluation of the InterACT study intervention. The intervention will be fully described in a CFIR-based implementation toolkit that identifies what parts of the feedback loop intervention will be fixed, what will be flexible, and the associated degree of flexibility.

The toolkit will support the local tailoring of the intervention to reflect hospital context, clinical team structure and workflows. The project team, study team, hospital executive advisory group and enrolled clinical teams will collaboratively develop and pilot an effective feedback loop and associated clinical team response during the intervention establishment phase.

Monitoring and evaluating implementation

Process evaluation is an essential part of designing and testing complex interventions [36]. The real-world setting and length of this trial will require a pragmatic approach to fostering intervention adherence, reach and fidelity. The project team will systematically monitor the implementation process as part of the process evaluation using templates and approaches based on the CFIR constructs. This embedded approach will provide direct support for implementing the InterACT study intervention and will inform understanding of how the implementation process contributes to the study outcomes.

Study outcomes

The study outcomes and outcome measures are described in Table 1. Outcomes 1 to 9 are for patients admitted under the enrolled clinical teams and identified to be in the at-risk population following screening with the CriSTAL tool and SPIC T. The measurement tools used are summarised online [37].

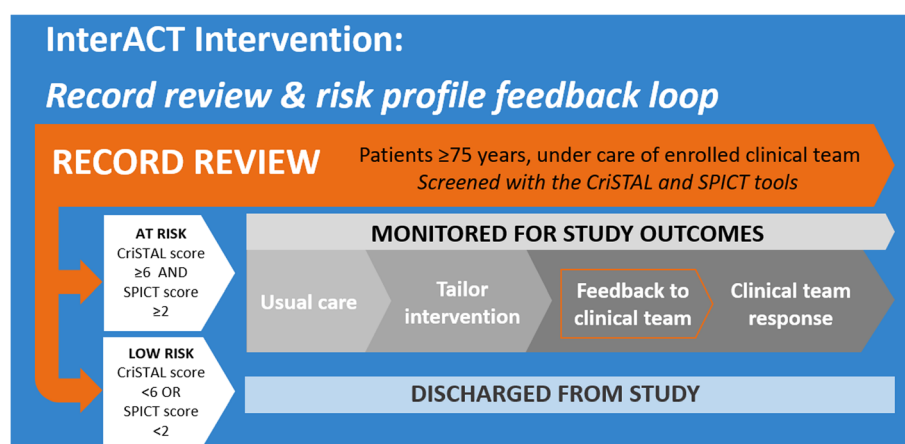


Fig. 2 Schematic of the InterACT intervention to be implemented

Table 1 Project outcomes and outcome measures for the InterACT study

Outcome label	Outcome	Outcome measure
Impact outcomes		
Primary outcome (Outcome 1)	Proportion of patients with one or more Intensive Care Unit (ICU) admissions	ICU admissions during the current hospital stay from the date first recorded as <i>high-risk CriSTAL</i> and <i>SPICT-positive</i> .
Outcome 2	Length of hospital stay and discharge outcome	Length of hospital stay, with the transition endpoints of 'discharged alive' and 'death in hospital', from the date first recorded as <i>high-risk CriSTAL</i> and <i>SPICT-positive</i> .
Outcome 3	Time to hospital re-admission	The time in days to re-admission to any Queensland public hospital for re-admissions within 12 weeks from the date of discharge.
Outcome 4	Time to first documented indications of clinician-led care review discussion	The time in days from the date first recorded as <i>high-risk CriSTAL</i> and <i>SPICT-positive</i> to documentation of a clinician-led care review activity. The type of care review activity (reduce/cease active treatment, increase comfort care, continue active treatment) and indications of family conflict will also be recorded.
Outcome 5	Time to first care directive measure	The time in days from the date first recorded as <i>high-risk CriSTAL</i> and <i>SPICT-positive</i> to documentation of any care directive (including discussion outcomes, advance care plan, statement of choices, acute resuscitation plan). The type of care directive will also be recorded.
Outcome 6	Time to first palliative care referral	The time in days to first documented palliative care referral from the date first recorded as <i>high-risk CriSTAL</i> and <i>SPICT-positive</i> during the current hospital stay.
Outcome 7	Time to first medical emergency call	The time in days to first medical emergency call during the current hospital stay.
Health care resource use and cost outcomes		
Outcome 8	Changes in admission/hospitalisation and treatment costs	Costs of treatment will be taken from routinely collected information and will begin accumulating from the date first recorded as <i>high-risk CriSTAL</i> and <i>SPICT positive</i> . This ensures that treatment costs reflect only those costs that relate to care provided at the end-of-life phase. All costs will be stratified by the acute and palliative care phases so that any changes resulting from different treatment pathways can be identified.
Outcome 9	Cost of implementing the prospective feedback loop intervention	The cost of implementing the study intervention will be measured by the duration and unit costs of staff time associated with completing direct trial activities (including document review and clinical team feedback activities).
Process outcomes		
Extent and fidelity of intervention implementation, impact, and contextual barriers and enablers of the feedback loop intervention		

We chose ICU admissions as the primary outcome as the at-risk population is less likely to benefit from ICU admission, and it is a commonly used proxy for non-beneficial treatment in hospital [10]. That said, this is a complex trial and the overall impact of the intervention will be more appropriately represented through consideration of all outcomes listed.

Study procedures

Recruitment, enrolment and withdrawal

The project manager will invite eligible clinical teams to participate at routine meetings in the hospitals during the recruitment period. The project manager, an executive sponsor and site-based study coordinator will explain the study and what is involved. All interested clinicians will have access to the participant information sheets and full study protocol [37].

Clinical teams will be enrolled by the project manager. A nominated lead clinician will provide agreement on behalf of their clinical team. As the unit of enrolment is

the clinical team, if an individual clinician participant, including the lead clinician, withdraws from the study, data collection and clinical team participation will continue unchanged.

Once enrolled, clinical team participation will only be discontinued if ongoing participation is untenable or negatively impacting patient care. The trial will only be discontinued if a regulatory body, funding body, or ethics committee judges it necessary for medical, safety, regulatory, or other reasons consistent with applicable laws, regulations and good clinical practice.

Randomisation, allocation and blinding

All three hospitals will receive the intervention, with the timing randomised. A statistician investigator (XJL) will be responsible for computer generation of the trial timing randomisation as per Fig. 1 and the intra-hospital clinical team identifiers. These identifiers will help anonymise the data storage and reporting.

Given the nature of the intervention and trial design, it is not possible to blind the clinical teams to the intervention. The intervention exposure phase commencement date will be concealed from the hospital teams during the site preparation and clinical team recruitment phase. Hospital teams will be notified of their intervention establishment and intervention exposure start dates about 8 weeks prior to allow time to plan for the intervention establishment phase activities.

Data collection

Site-based trained nurse auditors will prospectively collect identifiable patient data during record screening using an online form in REDCap. The auditors will review patient records of all new admissions to participating clinical teams twice weekly to identify patients in the at-risk population. At-risk patients will be passively monitored at subsequent screening times if they have not been discharged or transferred to a different facility. Auditors will record if and when these patients had documented indications of clinician-led care review discussion, care directive measures, and palliative care referral. Data custodians will link outcome data for patients at the end of the intervention exposure period.

Members of the clinical team and the site-based study team will be asked to complete monitoring documents, including capturing time spent on intervention activities, to assess adherence to and fidelity of the intervention.

Process evaluation data will be collected using templates based on the CFIR. Clinical team members will be invited to participate in group or individual interviews after the pilot in the intervention establishment phase, during the intervention exposure phase, and during the post-intervention phase. The hospital advisory group and site-based study teams will also be asked to voluntarily participate in a group or individual interview about the implementation process during the post-intervention phase.

Additional details on the data items, collection methods and schedule, and data management are provided online [37].

Data analyses

Sample size and statistical power

Simulation-based sample size calculations [38] were used to determine an adequate sample size to detect the change associated with the intervention using the primary outcome. Information used in the simulation, including the effect size, were derived from a previous study estimating the incidence and impact of non-beneficial treatment in three Queensland tertiary public hospitals [22].

Weekly identification of at least three at-risk patients in each of the 21 clinical teams across the 3 hospitals will give a statistical power of 95% to detect a reduction in the proportions of patients with ICU admissions from

0.20 in the usual care exposure period to 0.113 in the intervention exposure period. The sample size calculations were based on a 5% statistical significance level for a two-sided test, within-ward correlation of 0.1, and a stepped-wedge design as shown in Fig. 1. We performed a sensitivity analysis with an alternative within-ward correlation of 0.01 and estimated the power to be 79.3%.

Statistical analyses

We will use R for data management, modelling and graphics [33]. We will make all our R code publicly available via GitHub. We will use EQUATOR guidelines to write-up our results, using the CONSORT guidelines for randomised trials, the extension for stepped-wedge trials [39, 40]. Additional details of the statistical analysis plan are provided online [37].

Analysis of primary outcome

The primary outcome, proportion of patients with at least one ICU admission, will be analysed using a mixed effects Binomial regression. The key variable is the timing of the switch from usual care exposure to intervention exposure phase. The intervention timing regression coefficient will be treated as a random slopes term to account for potential differences in intervention effects across clinical teams. A linear time covariate will be included to capture a potential calendar time trend. The model will also adjust for likely predictors of patient age and sex. The model will include a random intercept for each enrolled clinical team to account for any underlying differences in the proportion of patients with ICU admissions between the teams.

Analyses of secondary outcomes

Competing-risk proportional hazards survival models will be used to analyse time-to-event outcomes during patient hospitalisations (outcomes 2, 4, 5, 6 and 7). Hospital discharge and in-hospital deaths are treated as competing risks. Use of the competing risk survival model provides an estimate of the intervention effect which appropriately accounts for the competing and time-varying nature of discharge and death on the outcomes [41]. The models will have a binary variable indicating if patients were in the intervention exposure phase. The survival analysis will adjust for likely predictors of patient age, sex and time spent in hospital for identified hospital episode prior to admission to enrolled clinical team. The survival analysis will stratify by clinical teams to control for consistent differences between teams. Cumulative incidence curves will be used to compare the event rates over time between the usual care exposure and intervention exposure phases.

We will use a proportional hazards survival model to investigate the difference between usual care and

intervention exposure phases in the time to re-admission within the first 12 weeks after index discharge (outcome 3). Patients who died after leaving hospital or were not re-admitted within the 12 weeks will be censored. Clinical teams will be included as strata.

Data on the health services used by patients during their hospital admission will be retrieved from the hospitals' clinical costing database to evaluate changes in admission and treatment costs (outcome 8). Any costs that occurred before the patient was identified to be in the at-risk population will be excluded. Statistical distributions will be fitted to describe variability in all cost parameters. The key measure of cost will be the average cost per patient. This will be presented alongside 95% bootstrap confidence intervals to estimate the uncertainty in this average.

The costs of implementing the intervention (outcome 9) will be measured by the staff time associated with collecting, interpreting and providing the feedback, and for all activities required to establish the intervention. The economic opportunity costs of healthcare workers' time will be valued by Queensland Health wage rates. Quantities and types of consumables and incidentals used will be valued in dollar terms by market price. The outcome will be reported as the estimated total cost of the intervention and bootstrapped 95% confidence interval.

Process evaluation data analysis

Interview notes and transcripts, and monitoring and field records will be entered into NVivo [42] and analysed qualitatively. The CFIR framework constructs – intervention characteristics, individual characteristics, inner setting, outer setting and process – will be used as an initial coding framework for the data [35]. Within these broad constructs, thematic analysis will be used to identify and compare patterns in the data within and across intervention sites [43]. Data that are distinct from the CFIR constructs will be analysed inductively, again using a thematic approach. Coding and cross-checking of data will be undertaken independently by two research team members. Differences will be discussed and, where necessary, additional members of the research team will be engaged to reach agreement. Analyses will be synthesised to produce a narrative account of the processes of implementation in relation to observed outcomes.

Discussion

The emphasis of this study is to support clinicians to recognise the potential for non-beneficial treatment at the end of life using a feedback loop that relays objective information about risk profiles in relation to death and deterioration. The tailored clinical response promotes communication, engagement and awareness. Audit and peer feedback approaches have been considered promising for over two decades in areas such as improving the

accuracy of clinical documentation [44] and potentially assisting in clinician's behaviour change [45].

The expected benefits are improved patient outcomes in terms of reduction in non-beneficial treatments following the clinical team response to the patient record review data, specifically the CriSTAL and SPICT scores and indicators. This should facilitate planning and delivering appropriate care and treatment to those patient groups. Cost savings may be observed due to the prevention of non-beneficial treatments. In addition, the qualitative process evaluation will identify key factors to the intervention's implementation and performance, as well as the potential to be implemented at other hospitals, in line with best-practice recommendations for these interventional trials [30, 46].

The stepped-wedge design used has several strengths. The incremental roll-out of the stepped-wedge design is practical to implement, mimics how the intervention might be implemented in practice at other hospitals [47] and is well-suited to the evaluation of health service delivery interventions [43]. This design allows the study team to work with each hospital during the intervention establishment phase. Each hospital contributes data to both the control and intervention conditions, mitigating risk associated with comparing heterogeneous hospitals. This crossover also means that temporal effects can be studied [48] with more efficiency than other cluster designs [49]. The risk of contamination between sites and teams is minimised by geographical separation of sites and simultaneous crossover of clinical teams within the same site. The main drawbacks of this design are the potential risk of secular trends unrelated to the intervention exposure, and risk of unequal exposure to seasonal trends. These risks were taken into consideration in the statistical analysis plan.

There are economic and clinical imperatives to reduce non-beneficial treatments within the Australian healthcare system. By concurrently completing a process evaluation of the study intervention, we will identify the barriers and enablers to using objective data to promote appropriate patient care pathways. This research will be useful for implementation of this intervention in other hospital settings.

Study status

The protocol version is 6.0 (28 January 2020), which has been adapted to suit the formatting requirements of the journal. The trial is prospectively registered with the Australia New Zealand Clinical Trial Registry (ANZCTR), ACTRN12619000675123p (Registration date: 6 May 2019).

All ethical and governance approvals are in place at each of the participating hospitals. The trial component started recruitment in February 2020, with an expected end date of August 2021.

Abbreviations

ANZCTR: Australian and New Zealand Clinical Trial Registry; CFIR: Consolidated Framework for Implementation Research; CONSORT: Consolidated Standards of Reporting Trials; CriSTAL: Criteria for Screening and Triaging to Appropriate Alternative Care; HREC: Human Research Ethics Committee; ICU: Intensive Care Unit; InterACT: Intervention for Appropriate Care and Treatment; GCHHS: Gold Coast Hospital and Health Service; GCUH: Gold Coast University Hospital; MET: Medical Emergency Team; MNHHS: Metro North Hospital and Health Service; QUT: Queensland University of Technology; RBWH: Royal Brisbane and Women's Hospital; SPIC T: Supportive and Palliative Care Indicators Tool; SPIRIT: Standard Protocol Items: Recommended for Interventional Trials; SSA: Site Specific Assessment; TPCH: The Prince Charles Hospital

Acknowledgements

None.

Authors' contributions

XJL, AF, CS and AGB drafted the protocol. XJL prepared the manuscript and incorporated co-authors' feedback. XJL, AF, HC, CS, NG, SMM, GH, BPW, LW, MC, KH, LC and AGB provided constructive feedback on the draft protocol and manuscript documents. All authors have read and approved the final manuscript.

Funding

This study is funded by a National Health and Medical Research Council (NHMRC) partnership grant (GNT1151923), with financial and in-kind support from study partners and includes financial contributions from Metro North Hospital and Health Service (MNHHS) and Gold Coast Hospital and Health Service (GCHHS). The study funders did not have a role in the study design and decision to submit this protocol for publication. SMM is supported by an NHMRC administered fellowship (1161138).

Availability of data and materials

At the end of the study, final non-identifiable data sets will be deposited in QUT's Research Data Storage System. In line with publication embargoes and requirements, we will generate a document object identifier for each non-identifiable data set, and make this record publicly accessible.

Ethics approval and consent to participate

This study received ethics approval for all participating hospitals from the Royal Brisbane and Women's Hospital Human Research Ethics Committee (HREC) (Approval HREC/2019/QRBW/51606) and the QUT HREC (Approval 190000630). These approvals include a waiver of consent for access to patient data and to health services data. A Public Health Act (PHA) application has been approved for patient data linkage for this project (RD008146). In accordance with the Queensland Health Research Governance requirements, Site Specific Assessment (SSA) approvals have been obtained from the three participating public hospital sites (GCUH, RBWH, TPCH).

All subsequent protocol amendments will be submitted as a variation to the approving ethics committees. The project manager will notify the ethics committees of deviations from the protocol or serious adverse events occurring at the hospital in accordance with local procedures. Each participant will provide written informed consent for participation prior to the interviews.

The trial is prospectively registered with the Australia New Zealand Clinical Trial Registry (ANZCTR), ACTRN12619000675123p (registered 6 May 2019).

Consent for publication

No individual person's data is included in the manuscript.

Competing interests

MC and KH developed the CriSTAL tool and validated it in multiple settings before this study using funding from the National Health and Medical Research Council of Australia. They derive no financial or other personal benefit from its use in this study. All other authors declare that they have no competing interests.

Author details

¹Faculty of Health, School of Public Health and Social Work, Queensland University of Technology (QUT), Kelvin Grove, Queensland, Australia.

²Australian Centre for Health Services Innovation, Queensland University of Technology (QUT), Kelvin Grove, Queensland, Australia. ³Duke-NUS Postgraduate Medical School, National University of Singapore, Singapore, Singapore. ⁴Adelaide Nursing School, University of Adelaide, Adelaide, South Australia, Australia. ⁵Australia Centre for Health Law Research, Faculty of Law, Queensland University of Technology, Brisbane, Queensland, Australia. ⁶Gold Coast University Hospital, Southport, Queensland, Australia. ⁷Institute for Evidence-Based Health Care, Bond University, Robina, Queensland, Australia. ⁸Simpson Centre for Health Services Research, South West Sydney Clinical School, University of New South Wales, Liverpool, New South Wales, Australia. ⁹Faculty of Health, Queensland University of Technology, Kelvin Grove, Queensland, Australia. ¹⁰Faculty of Medicine, University of Queensland, Herston, Queensland, Australia. ¹¹Royal Brisbane and Women's Hospital, Herston, Queensland, Australia.

Received: 4 March 2020 Accepted: 20 July 2020

Published online: 29 July 2020

References

- United Nations, Department of Economic and Social Affairs, Population Division. World Population Ageing 2015 (ST/ESA/SERA/390). 2015.
- World Health Organization. World report on ageing and health. Geneva: WHO Press; 2015.
- Australian Institute of Health and Welfare. Older Australia at a glance. Cat. no. AGE87. Canberra: AIHW; 2018.
- Howdon D, Rice N. Health care expenditures, age, proximity to death and morbidity: implications for an ageing population. *J Health Econ*. 2018;57:60–74.
- Queensland Health Clinical Excellence Division. End-of-life care: guidelines for decision-making about withholding and withdrawing life-sustaining measures from adult patients: Queensland Government; 2018.
- Boyd K, Murray SA. Recognising and managing key transitions in end of life care. *BMJ*. 2010;341:c4863.
- Willmott L, White B, Gallois C, Parker M, Graves N, Winch S, et al. Reasons doctors provide futile treatment at the end of life: a qualitative study. *J Med Ethics*. 2016;42(8):496–503.
- Hillman KM, Cardona-Morrell M. The ten barriers to appropriate management of patients at the end of their life. *Intensive Care Med*. 2015; 41(9):1700–2.
- Cruz VM, Camaliente L, Caruso P. Factors associated with futile end-of-life intensive care in a cancer hospital. *Am J Hospice Palliat Care*. 2015;32(3): 329–34.
- Cardona-Morrell M, Kim JCH, Turner RM, Anstey M, Mitchell IA, Hillman K. Non-beneficial treatments in hospital at the end of life: a systematic review on extent of the problem. *Int J Qual Health Care*. 2016;28(4):456–69.
- White B, Willmott L, Close E, Shepherd N, Gallois C, Parker MH, et al. What does "futility" mean? An empirical study of doctors' perceptions. *Med J Aust*. 2016;204(8):318.
- Gallois C, Willmott L, White B, Winch S, Parker M, Graves N, et al. Futile treatment in hospital: doctors' intergroup language. *J Lang Soc Psychol*. 2015;34(6):657–71.
- Travers A, Taylor V. What are the barriers to initiating end-of-life conversations with patients in the last year of life? *Int J Palliat Nurs*. 2016; 22(9):454–62.
- Piggott KL, Patel A, Wong A, Martin L, Patel A, Patel M, et al. Breaking silence: a survey of barriers to goals of care discussions from the perspective of oncology practitioners. *BMC Cancer*. 2019;19(1):130.
- Morrison LJ, Visentin LM, Kiss A, Theriault R, Eby D, Vermuelen M, et al. Validation of a rule for termination of resuscitation in out-of-hospital cardiac arrest. *N Engl J Med*. 2006;355(5):478–87.
- Morrison LJ, Eby D, Veigas PV, Zhan C, Kiss A, Arcieri V, et al. Implementation trial of the basic life support termination of resuscitation rule: Reducing the transport of futile out-of-hospital cardiac arrests. *Resuscitation*. 2013;85(1):486–91.
- Richman PB, Vadeboncoeur TF, Chikani V, Clark L, Bobrow BJ. Independent evaluation of an out-of-hospital termination of resuscitation (TOR) clinical decision rule. *Acad Emerg Med*. 2008;15(1):517–21.

18. Ruygrok ML, Byyny RL, Haukoos JS. Validation of three termination of resuscitation criteria for good neurologic survival after out-of-hospital cardiac arrest. *Ann Emerg Med*. 2009;54(1):239–47.
19. Schneiderman LJ, Gilmer T, Teetzel HD, Dugan DO, Blustein J, Cranford R, et al. Effect of ethics consultations on nonbeneficial life-sustaining treatments in the intensive care setting: a randomised controlled trial. *J Am Med Assoc*. 2003;290(9):1166–72.
20. Swerissen H, Duckett S. *Dying well*. Victoria: Grattan Institute; 2014.
21. Broad JB, Gott M, Kim H, Boyd M, Chen H, Connolly MJ. Where do people die? An international comparison of the percentage of deaths occurring in hospital and residential aged care settings in 45 populations, using published and available statistics. *Int J Public Health*. 2013;58(2):257–67.
22. Carter HE, Winch S, Barnett AG, Parker M, Gallois C, Willmott L, et al. Incidence, duration and cost of futile treatment in end-of-life hospital admissions to three Australian public-sector tertiary hospitals: a retrospective multicentre cohort study. *BMJ Open*. 2017;7(10):e017661.
23. Cardona M, Lewis ET, Kristensen MR, Skjot-Arkil H, Ekmann AA, Nygaard HH, et al. Predictive validity of the CrISTAL tool for short-term mortality in older people presenting at emergency departments: a prospective study. *Eur Geriatr Med*. 2018;9(6):891–901.
24. Cardona-Morrell M, Hillman K. Development of a tool for defining and identifying the dying patient in hospital: criteria for screening and triaging to appropriate alternative care (CrISTAL). *BMJ Support Palliat Care*. 2014;5(1):78–90.
25. Cardona M, O'Sullivan M, Lewis ET, Turner RM, Garden F, Alkhouri H, et al. Prospective validation of a checklist to predict short-term death in older patients after emergency department admission in Australia and Ireland. *Acad Emerg Med Off J Soc Acad Emerg Med*. 2018;00:1–11.
26. Highet G, Crawford D, Murray SA, Boyd K. Development and evaluation of the supportive and palliative care indicators tool (SPICt): a mixed-methods study. *BMJ Support Palliat Care*. 2014;4(3):285–90.
27. De Bock R, Van Den Noortgate N, Piers R. Validation of the supportive and palliative care indicators tool in a geriatric population. *J Palliat Med*. 2018;21(2):220–4.
28. Mudge AM, Douglas C, Sansome X, Tresillian M, Murray S, Finnigan S, et al. Risk of 12-month mortality among hospital inpatients using the surprise question and SPICt criteria: a prospective study. *BMJ Support Palliat Care*. 2018;8(2):213–20.
29. Colquhoun HL, Brehaut JC, Sales A, Ivers N, Grimshaw J, Michie S, et al. A systematic review of the use of theory in randomized controlled trials of audit and feedback. *Implement Sci*. 2013;8:66.
30. Ivers NM, Sales A, Colquhoun H, Michie S, Foy R, Francis JJ, et al. No more 'business as usual' with audit and feedback interventions: towards an agenda for a reinvigorated intervention. *Implement Sci*. 2014;9(1):14.
31. Kluger A, DeNisi A. The effects of feedback interventions on performance: a historical review, a meta-analysis, and a preliminary feedback intervention theory. *Psychol Bull*. 1996;119(2):254–84.
32. Harris PA, Taylor R, Thielke R, Payne J, Gonzalez N, Conde JG. Research electronic data capture (REDCap)—a metadata-driven methodology and workflow process for providing translational research informatics support. *J Biomed Inform*. 2009;42(2):377–81.
33. R Core Team. R: A language and environment for statistical computing. Vienna: R Foundation for Statistical Computing; 2019. Available from: <https://www.R-project.org/>.
34. Ivers N, Jamtvedt G, Flottorp S, Young JM, Odgaard-Jensen J, French SD, et al. Audit and feedback: effects on professional practice and healthcare outcomes. *Cochrane Database Syst Rev*. 2012;(6):Cd000259.
35. Damschroder LJ, Aron DC, Keith RE, Kirsh SR, Alexander JA, Lowery JC. Fostering implementation of health services research findings into practice: a consolidated framework for advancing implementation science. *Implement Sci*. 2009;4(50):1–15.
36. Moore GF, Audrey S, Barker M, Bond L, Bonell C, Hardeman W, et al. Process evaluation of complex interventions: Medical Research Council guidance. *BMJ*. 2015;350:h1258.
37. Australian and New Zealand Clinical Trials Registry. Identifier ACTR N12619000675123. The InterACT (Intervention for Appropriate Care and Treatment) study: working with clinical teams in hospitals to trial a feedback loop approach to promoting appropriate care and treatment for elderly patients at the end-of-life. 2019. Available from: <https://www.anzctr.org.au/Trial/Registration/TrialReview.aspx?id=376167&isReview=true>.
38. Baio G, Copas A, Ambler G, Hargreaves J, Beard E, Omar RZ. Sample size calculation for a stepped wedge trial. *Trials*. 2015;16:354.
39. Schulz KF, Altman DG, Moher D. CONSORT 2010 statement: updated guidelines for reporting parallel group randomised trials. *BMJ*. 2010;340:c332.
40. Hemming K, Taljaard M, McKenzie JE, Hooper R, Copas A, Thompson JA, et al. Reporting of stepped wedge cluster randomised trials: extension of the CONSORT 2010 statement with explanation and elaboration. *BMJ*. 2018;363:k1614.
41. Wolkewitz M, Cooper BS, Bonten MJ, Barnett AG, Schumacher M. Interpreting and comparing risks in the presence of competing events. *BMJ*. 2014;349:g5060.
42. NVivo qualitative data analysis software Version 12. QSR International Pty Ltd; 2018.
43. Braun V, Clarke V. Using thematic analysis in psychology. *Qual Res Psychol*. 2006;3(2):77–101.
44. O'Connor RE, Megargel RE. The effect of a quality improvement feedback loop on paramedic skills, charting, and behavior. *Prehosp Disaster Med*. 1994;9(1):35–8 discussion 8–9.
45. Brown B, Gude WT, Blakeman T, van der Veer SN, Ivers N, Francis JJ, et al. Clinical performance feedback intervention theory (CP-FIT): a new theory for designing, implementing, and evaluating feedback in health care based on a systematic review and meta-synthesis of qualitative research. *Implement Sci*. 2019;14(1):40.
46. Grimshaw JM, Ivers N, Linklater S, Foy R, Francis JJ, Gude WT, et al. Reinvigorating stagnant science: implementation laboratories and a meta-laboratory to efficiently advance the science of audit and feedback. *BMJ Qual Saf*. 2019;28(5):416–23.
47. Zhan Z, van den Heuvel ER, Doornbos PM, Burger H, Verberne CJ, Wiggers T, et al. Strengths and weaknesses of a stepped wedge cluster randomized design: its application in a colorectal cancer follow-up study. *J Clin Epidemiol*. 2014;67(4):454–61.
48. Hughes J, Goldenberg RL, Wilfert CM, Valentine M, Mwinga KS, Stringer JSA. Design of the HIV Prevention Trials Network (HPTN) Protocol 054: A cluster randomized crossover trial to evaluate combined access to Nevirapine in developing countries, UW Biostatistics Working Paper Series. Seattle: University of Washington; 2003. Available from: <https://biostats.bepress.com/uwbiostat/paper195/>. Cited 2019 17 May.
49. Hussey MA, Hughes JP. Design and analysis of stepped wedge cluster randomized trials. *Contemp Clin trials*. 2007;28(2):182–91.

Publisher's Note

Springer Nature remains neutral with regard to jurisdictional claims in published maps and institutional affiliations.

Ready to submit your research? Choose BMC and benefit from:

- fast, convenient online submission
- thorough peer review by experienced researchers in your field
- rapid publication on acceptance
- support for research data, including large and complex data types
- gold Open Access which fosters wider collaboration and increased citations
- maximum visibility for your research: over 100M website views per year

At BMC, research is always in progress.

Learn more biomedcentral.com/submissions

