



# Searching for High-energy Neutrino Emission from Galaxy Clusters with IceCube

R. Abbasi<sup>1</sup>, M. Ackermann<sup>2</sup>, J. Adams<sup>3</sup>, J. A. Aguilar<sup>4</sup>, M. Ahlers<sup>5</sup>, M. Ahrens<sup>6</sup>, J. M. Alameddine<sup>7</sup>, A. A. Alves, Jr.<sup>8</sup>, N. M. Amin<sup>9</sup>, K. Andeen<sup>10</sup>, T. Anderson<sup>11</sup>, G. Anton<sup>12</sup>, C. Argüelles<sup>13</sup>, Y. Ashida<sup>14</sup>, S. Athanasiadou<sup>2</sup>, S. Axani<sup>15</sup>, X. Bai<sup>16</sup>, A. Balagopal V.<sup>14</sup>, M. Baricevic<sup>14</sup>, S. W. Barwick<sup>17</sup>, V. Basu<sup>14</sup>, R. Bay<sup>18</sup>, J. J. Beatty<sup>19,20</sup>, K.-H. Becker<sup>21</sup>, J. Becker Tjus<sup>22</sup>, J. Beise<sup>23</sup>, C. Bellenghi<sup>24</sup>, S. Benda<sup>14</sup>, S. BenZvi<sup>25</sup>, D. Berley<sup>26</sup>, E. Bernardini<sup>2,62</sup>, D. Z. Besson<sup>27</sup>, G. Binder<sup>18,28</sup>, D. Bindig<sup>21</sup>, E. Blaufuss<sup>26</sup>, S. Blot<sup>2</sup>, F. Bontempo<sup>8</sup>, J. Y. Book<sup>13</sup>, J. Borowka<sup>29</sup>, S. Böser<sup>30</sup>, O. Botner<sup>23</sup>, J. Böttcher<sup>29</sup>, E. Bourbeau<sup>5</sup>, F. Bradascio<sup>2</sup>, J. Braun<sup>14</sup>, B. Brinson<sup>31</sup>, S. Bron<sup>32</sup>, J. Brostean-Kaiser<sup>2</sup>, R. T. Burley<sup>33</sup>, R. S. Busse<sup>34</sup>, M. A. Campana<sup>35</sup>, E. G. Carnie-Bronca<sup>33</sup>, C. Chen<sup>31</sup>, Z. Chen<sup>36</sup>, D. Chirkin<sup>14</sup>, K. Choi<sup>37</sup>, B. A. Clark<sup>38</sup>, K. Clark<sup>39</sup>, L. Classen<sup>34</sup>, A. Coleman<sup>9</sup>, G. H. Collin<sup>15</sup>, A. Connolly<sup>19,20</sup>, J. M. Conrad<sup>15</sup>, P. Coppin<sup>40</sup>, P. Correa<sup>40</sup>, D. F. Cowen<sup>11,41</sup>, R. Cross<sup>25</sup>, C. Dappen<sup>29</sup>, P. Dave<sup>31</sup>, C. De Clercq<sup>40</sup>, J. J. DeLaunay<sup>42</sup>, D. Delgado López<sup>13</sup>, H. Dembinski<sup>9</sup>, K. Deoskar<sup>6</sup>, A. Desai<sup>14</sup>, P. Desiati<sup>14</sup>, K. D. de Vries<sup>40</sup>, G. de Wasseige<sup>43</sup>, T. DeYoung<sup>38</sup>, A. Diaz<sup>15</sup>, J. C. Diaz-Vélez<sup>14</sup>, M. Dittmer<sup>34</sup>, H. Dujmovic<sup>8</sup>, M. A. DuVernois<sup>14</sup>, T. Ehrhardt<sup>30</sup>, P. Eller<sup>24</sup>, R. Engel<sup>8,44</sup>, H. Erpenbeck<sup>29</sup>, J. Evans<sup>26</sup>, P. A. Evenson<sup>9</sup>, K. L. Fan<sup>26</sup>, A. R. Fazely<sup>45</sup>, A. Fedynitch<sup>46</sup>, N. Feigl<sup>47</sup>, S. Fiedlschuster<sup>12</sup>, A. T. Fienberg<sup>11</sup>, C. Finley<sup>6</sup>, L. Fischer<sup>2</sup>, D. Fox<sup>41</sup>, A. Franckowiak<sup>2,22</sup>, E. Friedman<sup>26</sup>, A. Fritz<sup>30</sup>, P. Fürst<sup>29</sup>, T. K. Gaisser<sup>9</sup>, J. Gallagher<sup>48</sup>, E. Ganster<sup>29</sup>, A. Garcia<sup>13</sup>, S. Garrappa<sup>2</sup>, L. Gerhardt<sup>28</sup>, A. Ghadimi<sup>42</sup>, C. Glaser<sup>23</sup>, T. Glauch<sup>24</sup>, T. Glüsenskamp<sup>12</sup>, N. Goehle<sup>44</sup>, J. G. Gonzalez<sup>9</sup>, S. Goswami<sup>42</sup>, D. Grant<sup>38</sup>, T. Grégoire<sup>11</sup>, S. Griswold<sup>25</sup>, C. Günther<sup>29</sup>, P. Gutjahr<sup>7</sup>, C. Haack<sup>24</sup>, A. Hallgren<sup>23</sup>, R. Halliday<sup>38</sup>, L. Halve<sup>29</sup>, F. Halzen<sup>14</sup>, H. Hamdaoui<sup>36</sup>, M. Ha Minh<sup>24</sup>, K. Hanson<sup>14</sup>, J. Hardin<sup>14,15</sup>, A. A. Harnisch<sup>38</sup>, A. Haungs<sup>8</sup>, K. Helbing<sup>21</sup>, J. Hellrung<sup>29</sup>, F. Henningsen<sup>24</sup>, E. C. Hettinger<sup>38</sup>, L. Heuermann<sup>29</sup>, S. Hickford<sup>21</sup>, J. Hignight<sup>49</sup>, C. Hill<sup>50</sup>, G. C. Hill<sup>33</sup>, K. D. Hoffman<sup>26</sup>, K. Hoshina<sup>14,63</sup>, W. Hou<sup>8</sup>, M. Huber<sup>24</sup>, T. Huber<sup>8</sup>, K. Hultqvist<sup>6</sup>, M. Hünnefeld<sup>7</sup>, R. Hussain<sup>14</sup>, K. Hymon<sup>7</sup>, S. In<sup>37</sup>, N. Iovine<sup>4</sup>, A. Ishihara<sup>50</sup>, M. Jansson<sup>6</sup>, G. S. Japaridze<sup>51</sup>, M. Jeong<sup>37</sup>, M. Jin<sup>13</sup>, B. J. P. Jones<sup>52</sup>, D. Kang<sup>8</sup>, W. Kang<sup>37</sup>, X. Kang<sup>35</sup>, A. Kappes<sup>34</sup>, D. Kappesser<sup>30</sup>, L. Kardum<sup>7</sup>, T. Karg<sup>2</sup>, M. Karl<sup>24</sup>, A. Karle<sup>14</sup>, U. Katz<sup>12</sup>, M. Kauer<sup>14</sup>, J. L. Kelley<sup>14</sup>, A. Kheirandish<sup>11</sup>, K. Kin<sup>50</sup>, J. Kiryluk<sup>36</sup>, S. R. Klein<sup>18,28</sup>, A. Kochocki<sup>38</sup>, R. Koirala<sup>9</sup>, H. Kolanoski<sup>47</sup>, T. Kontrimas<sup>24</sup>, L. Köpke<sup>30</sup>, C. Kopper<sup>38</sup>, S. Kopper<sup>42</sup>, D. J. Koskinen<sup>5</sup>, P. Koundal<sup>8</sup>, M. Kovacevich<sup>35</sup>, M. Kowalski<sup>2,47</sup>, T. Kozynets<sup>5</sup>, E. Krupczak<sup>38</sup>, E. Kun<sup>22</sup>, N. Kurahashi<sup>35</sup>, N. Lad<sup>2</sup>, C. Lagunas Gualda<sup>2</sup>, M. J. Larson<sup>26</sup>, F. Lauber<sup>21</sup>, J. P. Lazar<sup>13,14</sup>, J. W. Lee<sup>37</sup>, K. Leonard<sup>14</sup>, A. Leszczyńska<sup>9</sup>, M. Lincetto<sup>22</sup>, Q. R. Liu<sup>14</sup>, M. Liubarska<sup>49</sup>, E. Lohfink<sup>30</sup>, C. J. Lozano Mariscal<sup>34</sup>, L. Lu<sup>14</sup>, F. Lucarelli<sup>32</sup>, A. Ludwig<sup>38,53</sup>, W. Luszczak<sup>14</sup>, Y. Lyu<sup>18,28</sup>, W. Y. Ma<sup>2</sup>, J. Madsen<sup>14</sup>, K. B. M. Mahn<sup>38</sup>, Y. Makino<sup>14</sup>, S. Mancina<sup>14</sup>, W. Marie Sainte<sup>14</sup>, I. C. Mariş<sup>4</sup>, I. Martinez-Soler<sup>13</sup>, R. Maruyama<sup>54</sup>, S. McCarthy<sup>14</sup>, T. McElroy<sup>49</sup>, F. McNally<sup>55</sup>, J. V. Mead<sup>5</sup>, K. Meagher<sup>14</sup>, S. Mechbal<sup>2</sup>, A. Medina<sup>20</sup>, M. Meier<sup>50</sup>, S. Meighen-Berger<sup>24</sup>, Y. Merckx<sup>40</sup>, J. Micallef<sup>38</sup>, D. Mockler<sup>4</sup>, T. Montaruli<sup>32</sup>, R. W. Moore<sup>49</sup>, R. Morse<sup>14</sup>, M. Moulai<sup>14</sup>, T. Mukherjee<sup>8</sup>, R. Naab<sup>2</sup>, R. Nagai<sup>50</sup>, U. Naumann<sup>21</sup>, J. Necker<sup>2</sup>, L. V. Nguyễn<sup>38</sup>, H. Niederhausen<sup>38</sup>, M. U. Nisa<sup>38</sup>, S. C. Nowicki<sup>38</sup>, A. Obertacke Pollmann<sup>21</sup>, M. Oehler<sup>8</sup>, B. Oeyen<sup>56</sup>, A. Olivas<sup>26</sup>, J. Osborn<sup>14</sup>, E. O'Sullivan<sup>23</sup>, H. Pandya<sup>9</sup>, D. V. Pankova<sup>11</sup>, N. Park<sup>39</sup>, G. K. Parker<sup>52</sup>, E. N. Paudel<sup>9</sup>, L. Paul<sup>10</sup>, C. Pérez de los Heros<sup>23</sup>, L. Peters<sup>29</sup>, J. Peterson<sup>14</sup>, S. Philippen<sup>29</sup>, S. Pieper<sup>21</sup>, A. Pizzuto<sup>14</sup>, M. Plum<sup>16</sup>, Y. Popovych<sup>30</sup>, A. Porcelli<sup>56</sup>, M. Prado Rodriguez<sup>14</sup>, B. Pries<sup>38</sup>, G. T. Przybylski<sup>28</sup>, C. Raab<sup>4</sup>, J. Rack-Helleis<sup>30</sup>, A. Raissi<sup>3</sup>, M. Rameez<sup>5</sup>, K. Rawlins<sup>57</sup>, I. C. Rea<sup>24</sup>, Z. Rechav<sup>14</sup>, A. Rehman<sup>9</sup>, P. Reichherzer<sup>22</sup>, G. Renzi<sup>4</sup>, E. Resconi<sup>24</sup>, S. Reusch<sup>2</sup>, W. Rhode<sup>7</sup>, M. Richman<sup>35</sup>, B. Riedel<sup>14</sup>, E. J. Roberts<sup>33</sup>, S. Robertson<sup>18,28</sup>, G. Roellinghoff<sup>37</sup>, M. Rongen<sup>30</sup>, C. Rott<sup>37,58</sup>, T. Ruhe<sup>7</sup>, D. Ryckbosch<sup>56</sup>, D. Rysewyk Cantu<sup>38</sup>, I. Safa<sup>13,14</sup>, J. Saffer<sup>44</sup>, D. Salazar-Gallegos<sup>38</sup>, P. Sampathkumar<sup>8</sup>, S. E. Sanchez Herrera<sup>38</sup>, A. Sandrock<sup>7</sup>, M. Santander<sup>42</sup>, S. Sarkar<sup>49</sup>, S. Sarkar<sup>59</sup>, K. Satalecka<sup>2</sup>, M. Schaufel<sup>29</sup>, H. Schieler<sup>8</sup>, S. Schindler<sup>12</sup>, T. Schmidt<sup>26</sup>, A. Schneider<sup>14</sup>, J. Schneider<sup>12</sup>, F. G. Schröder<sup>8,9</sup>, L. Schumacher<sup>24</sup>, G. Schwefer<sup>29</sup>, S. Sclafani<sup>35</sup>, D. Seckel<sup>9</sup>, S. Seunarine<sup>60</sup>, A. Sharma<sup>23</sup>, S. Shefali<sup>44</sup>, N. Shimizu<sup>50</sup>, M. Silva<sup>14</sup>, B. Skrzypek<sup>13</sup>, B. Smithers<sup>52</sup>, R. Snihur<sup>14</sup>, J. Soedingrekso<sup>7</sup>, A. Sogaard<sup>5</sup>, D. Soldi<sup>9</sup>, C. Spannfellner<sup>24</sup>, G. M. Spiczak<sup>60</sup>, C. Spiering<sup>2</sup>, M. Stamatikos<sup>20</sup>, T. Stanev<sup>9</sup>, R. Stein<sup>2</sup>, J. Stettner<sup>29</sup>, T. Stezelberger<sup>28</sup>, T. Stürwald<sup>21</sup>, T. Stuttard<sup>5</sup>, G. W. Sullivan<sup>26</sup>, I. Taboada<sup>31</sup>, S. Ter-Antonyan<sup>45</sup>, W. G. Thompson<sup>13</sup>, J. Thwaites<sup>14</sup>, S. Tilav<sup>9</sup>, K. Tollefson<sup>38</sup>, C. Tönnis<sup>61</sup>, S. Toscano<sup>4</sup>, D. Tosi<sup>14</sup>, A. Trettin<sup>2</sup>, M. Tselengidou<sup>12</sup>, C. F. Tung<sup>31</sup>, A. Turcati<sup>24</sup>, R. Turcotte<sup>8</sup>, J. P. Twagirayezu<sup>38</sup>, B. Ty<sup>14</sup>, M. A. Unland Elorrieta<sup>34</sup>, M. Unland Elorrieta<sup>34</sup>, K. Upshaw<sup>45</sup>, N. Valtonen-Mattila<sup>23</sup>, J. Vandenbroucke<sup>14</sup>, N. van Eijndhoven<sup>40</sup>, D. Vannerom<sup>15</sup>, J. van Santen<sup>2</sup>, J. Veitch-Michaelis<sup>14</sup>, S. Verpoest<sup>56</sup>, C. Walck<sup>6</sup>, W. Wang<sup>14</sup>, T. B. Watson<sup>52</sup>, C. Weaver<sup>38</sup>, P. Weigel<sup>15</sup>, A. Weindl<sup>8</sup>, J. Weldert<sup>30</sup>, C. Wendt<sup>14</sup>, J. Werthebach<sup>7</sup>, M. Weyrauch<sup>8</sup>, N. Whitehorn<sup>38,53</sup>, C. H. Wiebusch<sup>29</sup>, N. Willey<sup>38</sup>, D. R. Williams<sup>42</sup>, M. Wolf<sup>14</sup>, G. Wrede<sup>12</sup>, J. Wulff<sup>22</sup>, X. W. Xu<sup>45</sup>, J. P. Yanez<sup>49</sup>, E. Yildizci<sup>14</sup>, S. Yoshida<sup>50</sup>, S. Yu<sup>38</sup>, T. Yuan<sup>14</sup>, Z. Zhang<sup>36</sup>, and P. Zhelnin<sup>13</sup>

IceCube Collaboration

<sup>1</sup> Department of Physics, Loyola University Chicago, Chicago, IL 60660, USA<sup>2</sup> DESY, D-15738 Zeuthen, Germany<sup>3</sup> Department of Physics and Astronomy, University of Canterbury, Private Bag 4800, Christchurch, New Zealand

- <sup>4</sup> Université Libre de Bruxelles, Science Faculty CP230, B-1050 Brussels, Belgium
- <sup>5</sup> Niels Bohr Institute, University of Copenhagen, DK-2100 Copenhagen, Denmark
- <sup>6</sup> Oskar Klein Centre and Department of Physics, Stockholm University, SE-10691 Stockholm, Sweden
- <sup>7</sup> Department of Physics, TU Dortmund University, D-44221 Dortmund, Germany
- <sup>8</sup> Karlsruhe Institute of Technology, Institute for Astroparticle Physics, D-76021 Karlsruhe, Germany
- <sup>9</sup> Bartol Research Institute and Department of Physics and Astronomy, University of Delaware, Newark, DE 19716, USA
- <sup>10</sup> Department of Physics, Marquette University, Milwaukee, WI 53201, USA
- <sup>11</sup> Department of Physics, Pennsylvania State University, University Park, PA 16802, USA
- <sup>12</sup> Erlangen Centre for Astroparticle Physics, Friedrich-Alexander-Universität Erlangen-Nürnberg, D-91058 Erlangen, Germany
- <sup>13</sup> Department of Physics and Laboratory for Particle Physics and Cosmology, Harvard University, Cambridge, MA 02138, USA
- <sup>14</sup> Department of Physics and Wisconsin IceCube Particle Astrophysics Center, University of Wisconsin–Madison, Madison, WI 53706, USA
- <sup>15</sup> Department of Physics, Massachusetts Institute of Technology, Cambridge, MA 02139, USA
- <sup>16</sup> Physics Department, South Dakota School of Mines and Technology, Rapid City, SD 57701, USA
- <sup>17</sup> Department of Physics and Astronomy, University of California, Irvine, CA 92697, USA
- <sup>18</sup> Department of Physics, University of California, Berkeley, CA 94720, USA
- <sup>19</sup> Department of Astronomy, Ohio State University, Columbus, OH 43210, USA
- <sup>20</sup> Department of Physics and Center for Cosmology and Astro-Particle Physics, Ohio State University, Columbus, OH 43210, USA
- <sup>21</sup> Department of Physics, University of Wuppertal, D-42119 Wuppertal, Germany
- <sup>22</sup> Fakultät für Physik & Astronomie, Ruhr-Universität Bochum, D-44780 Bochum, Germany
- <sup>23</sup> Department of Physics and Astronomy, Uppsala University, Box 516, SE-75120 Uppsala, Sweden
- <sup>24</sup> Physik-department, Technische Universität München, D-85748 Garching, Germany
- <sup>25</sup> Department of Physics and Astronomy, University of Rochester, Rochester, NY 14627, USA
- <sup>26</sup> Department of Physics, University of Maryland, College Park, MD 20742, USA
- <sup>27</sup> Department of Physics and Astronomy, University of Kansas, Lawrence, KS 66045, USA
- <sup>28</sup> Lawrence Berkeley National Laboratory, Berkeley, CA 94720, USA
- <sup>29</sup> III. Physikalisches Institut, RWTH Aachen University, D-52056 Aachen, Germany
- <sup>30</sup> Institute of Physics, University of Mainz, Staudinger Weg 7, D-55099 Mainz, Germany
- <sup>31</sup> School of Physics and Center for Relativistic Astrophysics, Georgia Institute of Technology, Atlanta, GA 30332, USA
- <sup>32</sup> Département de physique nucléaire et corpusculaire, Université de Genève, CH-1211 Genève, Switzerland
- <sup>33</sup> Department of Physics, University of Adelaide, Adelaide, 5005, Australia
- <sup>34</sup> Institut für Kernphysik, Westfälische Wilhelms-Universität Münster, D-48149 Münster, Germany
- <sup>35</sup> Department of Physics, Drexel University, 3141 Chestnut Street, Philadelphia, PA 19104, USA
- <sup>36</sup> Department of Physics and Astronomy, Stony Brook University, Stony Brook, NY 11794-3800, USA
- <sup>37</sup> Department of Physics, Sungkyunkwan University, Suwon 16419, Republic of Korea
- <sup>38</sup> Department of Physics and Astronomy, Michigan State University, East Lansing, MI 48824, USA
- <sup>39</sup> Department of Physics, Engineering Physics, and Astronomy, Queen's University, Kingston, ON K7L 3N6, Canada
- <sup>40</sup> Vrije Universiteit Brussel (VUB), Dienst ELEM, B-1050 Brussels, Belgium
- <sup>41</sup> Department of Astronomy and Astrophysics, Pennsylvania State University, University Park, PA 16802, USA
- <sup>42</sup> Department of Physics and Astronomy, University of Alabama, Tuscaloosa, AL 35487, USA
- <sup>43</sup> Centre for Cosmology, Particle Physics and Phenomenology—CP3, Université catholique de Louvain, Louvain-la-Neuve, Belgium
- <sup>44</sup> Karlsruhe Institute of Technology, Institute of Experimental Particle Physics, D-76021 Karlsruhe, Germany
- <sup>45</sup> Department of Physics, Southern University, Baton Rouge, LA 70813, USA
- <sup>46</sup> Institute of Physics, Academia Sinica, Taipei, 11529, Taiwan
- <sup>47</sup> Institut für Physik, Humboldt-Universität zu Berlin, D-12489 Berlin, Germany
- <sup>48</sup> Department of Astronomy, University of Wisconsin–Madison, Madison, WI 53706, USA
- <sup>49</sup> Department of Physics, University of Alberta, Edmonton, AB, T6G 2E1, Canada
- <sup>50</sup> Department of Physics and The International Center for Hadron Astrophysics, Chiba University, Chiba 263-8522, Japan
- <sup>51</sup> CTSPS, Clark-Atlanta University, Atlanta, GA 30314, USA
- <sup>52</sup> Department of Physics, University of Texas at Arlington, 502 Yates Street, Science Hall Room 108, Box 19059, Arlington, TX 76019, USA
- <sup>53</sup> Department of Physics and Astronomy, UCLA, Los Angeles, CA 90095, USA
- <sup>54</sup> Department of Physics, Yale University, New Haven, CT 06520, USA
- <sup>55</sup> Department of Physics, Mercer University, Macon, GA 31207-0001, USA
- <sup>56</sup> Department of Physics and Astronomy, University of Gent, B-9000 Gent, Belgium
- <sup>57</sup> Department of Physics and Astronomy, University of Alaska Anchorage, 3211 Providence Drive, Anchorage, AK 99508, USA
- <sup>58</sup> Department of Physics and Astronomy, University of Utah, Salt Lake City, UT 84112, USA
- <sup>59</sup> Department of Physics, University of Oxford, Parks Road, Oxford OX1 3PU, UK
- <sup>60</sup> Department of Physics, University of Wisconsin, River Falls, WI 54022, USA
- <sup>61</sup> Institute of Basic Science, Sungkyunkwan University, Suwon 16419, Korea

Received 2022 June 4; revised 2022 September 14; accepted 2022 September 18; published 2022 October 14

## Abstract

Galaxy clusters have the potential to accelerate cosmic rays (CRs) to ultrahigh energies via accretion shocks or embedded CR acceleration sites. The CRs with energies below the Hillas condition will be confined within the cluster and eventually interact with the intracluster medium gas to produce secondary neutrinos and gamma rays.

<sup>62</sup> Also at Università di Padova, I-35131 Padova, Italy.

<sup>63</sup> Also at Earthquake Research Institute, University of Tokyo, Bunkyo, Tokyo 113-0032, Japan.



Using 9.5 yr of muon neutrino track events from the IceCube Neutrino Observatory, we report the results of a stacking analysis of 1094 galaxy clusters with masses  $\gtrsim 10^{14} M_{\odot}$  and redshifts between 0.01 and  $\sim 1$  detected by the Planck mission via the Sunyaev–Zel’dovich effect. We find no evidence for significant neutrino emission and report upper limits on the cumulative unresolved neutrino flux from massive galaxy clusters after accounting for the completeness of the catalog up to a redshift of 2, assuming three different weighting scenarios for the stacking and three different power-law spectra. Weighting the sources according to mass and distance, we set upper limits at a 90% confidence level that constrain the flux of neutrinos from massive galaxy clusters ( $\gtrsim 10^{14} M_{\odot}$ ) to be no more than 4.6% of the diffuse IceCube observations at 100 TeV, assuming an unbroken  $E^{-2.5}$  power-law spectrum.

*Unified Astronomy Thesaurus concepts:* [Neutrino astronomy \(1100\)](#); [High-redshift galaxy clusters \(2007\)](#)

## 1. Introduction

The IceCube Neutrino Observatory has been observing a steady diffuse flux of TeV–PeV astrophysical neutrinos for over a decade (Aartsen et al. 2020a). Despite recent indications of potential point sources of neutrinos (Aartsen et al. 2018a, 2018b, 2020b), the origin of the majority of the flux remains undiscovered. The mystery is closely tied to the sources of ultrahigh-energy ( $>10^{18}$  eV) cosmic rays (UHECRs; Abu-Zayyad et al. 2013; Aab et al. 2017), as well as the GeV–TeV extragalactic gamma-ray background (EGB) observed by Fermi-LAT (Ackermann et al. 2015a), both of which have been observed to produce energy fluxes comparable to that of high-energy neutrinos above 100 TeV. This has led several authors to propose a unique astrophysical source class that could explain all three aforementioned fluxes (e.g., Murase et al. 2008; Tamborra et al. 2014; Zandanel et al. 2015; Fang & Murase 2018). Galaxy clusters are one such viable class of sources.

During large-scale structure formation, clusters of galaxies emerge as a result of accretion and mergers of smaller structures, producing megaparsec-scale shock waves (Miniati et al. 2000; Ryu et al. 2003) and a turbulent intracluster medium (ICM). The shocks can potentially accelerate cosmic rays (CRs) to energies as high as  $10^{20}$  eV (Inoue et al. 2007), depending on the mass of the cluster (Enßlin et al. 2011; Fang & Olinto 2016; Wiener & Zweibel 2019), through the first-order Fermi acceleration mechanism (Blandford & Eichler 1987). Other proposed candidates for CR acceleration within clusters are embedded compact objects such as active galactic nuclei (AGN; Stecker et al. 1991; Winter 2013; Fang & Murase 2018) and magnetars (Murase et al. 2009).

The predicted maximum accelerated CR energy and resultant neutrino flux are highly dependent on the properties of the embedded sources and vary greatly from model to model. For both the megaparsec-scale shock and embedded source scenarios, the accelerated CRs are confined in clusters for times exceeding the age of the universe (Berezinsky et al. 1997). These CRs interact with the ICM to produce pions, which decay, yielding neutrinos and gamma rays.

Galaxy clusters remain unobserved in very high energy gamma rays ( $>100$  GeV). Fermi-LAT (Dutson et al. 2013; Huber et al. 2013) and imaging air Cherenkov telescopes (Abramowski et al. 2012; Arlen et al. 2012; Acciari et al. 2018) have reported upper limits on the gamma-ray emission from several nearby clusters. A detection of astrophysical neutrinos from galaxy clusters would constitute incontrovertible evidence for proton acceleration in these objects. Previous IceCube analyses have reported constraints on the neutrino emission from five nearby clusters (Abbasi et al. 2011a; Aartsen et al. 2013). However, the source class as a whole remains largely uncharted territory in terms of neutrino searches. Some

works (Fang & Murase 2018; Hussain et al. 2021) predict that almost the entirety of the diffuse flux observed by IceCube could be explained by the cumulative emission from galaxy clusters. In this work, for the first time, we use cosmological data to test the contribution of galaxy clusters to the diffuse astrophysical neutrino flux. In particular, we focus on testing the scenarios in which the most massive clusters accelerate CRs in accretion shocks and/or cluster mergers (Fang & Olinto 2016; Hussain et al. 2021, 2022).

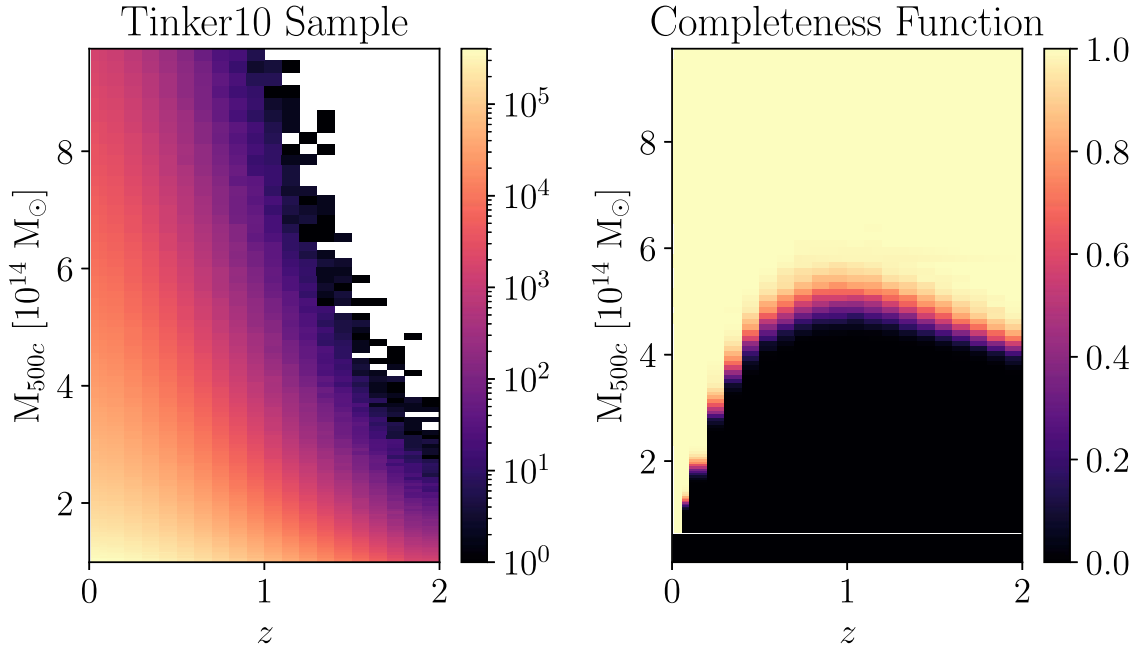
## 2. Galaxy Cluster Catalog

The mass and redshift range of galaxy clusters with the largest contribution to the neutrino flux varies across models. For this study, we choose a catalog of clusters that extends in redshift coverage between 0.01 and 0.97 and has cluster masses above  $7.8 \times 10^{13} M_{\odot}$ . This selection allows us to test neutrino production in some of the largest and latest-formed objects in the universe. Our catalog of galaxy clusters is taken directly from the Planck 2015 survey (Ade et al. 2016a). The catalog consists of all galaxy clusters detected through the variations observed in the brightness of the cosmic microwave background (CMB). These variations are caused by the inverse Compton scattering of CMB photons off high-energy electrons in the ICM, known as the Sunyaev–Zel’dovich (SZ) effect (Carlstrom et al. 2002). In this work, we solely use the 1094 sources for which a redshift estimate is available. The resulting selection of clusters covers 83% of the sky.

### 2.1. Catalog Completeness

In order to extrapolate the results from our source sample to the entire population of galaxy clusters, we need an estimate for the completeness of the Planck catalog. This requires a calculation of the fraction of clusters that would be reliably detected by the Planck mission given a theoretical distribution of galaxy clusters in the universe. We extract Planck’s completeness as a function of redshift and cluster mass from the information given in Ade et al. (2016a) using simulations. We describe the steps briefly here and point the reader to Raghunathan et al. (2022) for more details.

We start by simulating maps in individual Planck frequency bands that contain signals from astrophysical foregrounds, the CMB, instrumental noise, and the thermal SZ (tSZ) signal. The astrophysical foregrounds include contributions from diffuse SZ signals (both kinematic and thermal) and also emission from dusty star-forming and radio galaxies. Galactic foregrounds are ignored, since the Planck galaxy cluster catalog is constructed after applying a mask to remove the majority of the galactic dust emission. The tSZ signal from a hypothetical cluster of a given mass and redshift is modeled using a generalized Navarro–Frenk–White profile (Nagai et al. 2007)



**Figure 1.** Left: theoretical sample of  $\mathcal{O}(10^5)$  clusters drawn from the Tinker 2010 HMF, binned in redshift and mass. Right: completeness function for the Planck catalog considered in this work. The theoretical sample is scaled with the completeness function to calculate the completeness of the catalog (see text).

calibrated with X-ray observations by Arnaud et al. (2010). The dimensionless pressure profile of the ICM is integrated along the line of sight to obtain the Compton  $y$  signal  $y(x)$ , where  $x$  is a given position on the sky.

Next, we integrate  $y(x)$  over the angular extent of the cluster,  $R_{500c}$ , to obtain the integrated Comptonization parameter,  $Y_{500c}$ . Here the subscript 500c refers to a sphere where the mean mass overdensity of the cluster is at least 500 times the cosmic critical density at the redshift of the cluster. The  $Y_{500c}$  is directly related to the cluster mass (Ade et al. 2016b).

Following the maximum-likelihood approach described in Raghunathan et al. (2022), we combine the simulated maps from all Planck frequency bands and obtain the signal-to-noise ratio (S/N) for each cluster as a function of mass ( $M_{500c}$ ) and redshift ( $z$ ) in the ranges  $\log(M_{500c}/M_\odot) \in [13, 16]$  in logarithmic steps of 0.1 and  $z \in [0.1, 3]$  in steps of 0.1. For detection, a cluster must have a minimum S/N of 5. Using the detected clusters, we estimate the catalog completeness as (Ade et al. 2016b; Alonso et al. 2016)

$$\chi(Y_{500c}) = \frac{1}{2} \left[ 1 + \operatorname{erf} \left( \frac{Y_{500c}^{\text{true}} - q_{\text{lim}} \sigma_{Y_{500c}}}{\sqrt{2} \sigma_{Y_{500c}}} \right) \right], \quad (1)$$

where  $q_{\text{lim}} = 5$  is the detection threshold,  $\sigma_{Y_{500c}}$  is the measurement uncertainty of the integrated  $Y_{500c}$  signal estimated above in simulations, and  $Y_{500c}^{\text{true}}$  is the true  $Y_{500c}$  flux. Figure 1 (right panel) shows the completeness obtained as a function of redshift and mass.

We then create a theoretical distribution of galaxy clusters by drawing  $\mathcal{O}(10^5)$  samples from the Tinker 2010 halo mass function (HMF; Tinker et al. 2010) binned in redshift and mass (Figure 1, left panel). We only consider galaxy clusters with masses between  $10^{14}$  and  $10^{15} M_\odot$  and redshifts between 0.01 and 2 in our simulation. In our energy range of interest and in models where CR acceleration takes place through shock waves due to the ICM accretion onto clusters, clusters with masses below  $10^{14} M_\odot$  or  $z > 1$  are not expected to produce a

significant flux of neutrinos at Earth (Fang & Olinto 2016). In the aforementioned scenarios, the bulk of the flux contribution comes from  $0.3 < z < 1$ , in accordance with the cosmological distribution of sources (Fang & Olinto 2016).

We scale this theoretical distribution with the Planck completeness function obtained above to estimate the fraction of detectable clusters. This fraction is determined by dividing the sum of the scaled distribution by the total number of clusters in the HMF sample. In the case where each redshift and mass bin is equally weighted, we find a catalog completeness of  $\sim 17\%$ . Other weighting schemes are discussed in the following section. We note that our completeness calculations are robust within 2% under different choices of the HMF.

## 2.2. Source Weighting

In this work, we consider three scenarios in which the properties of galaxy clusters may be correlated with their neutrino flux on Earth. These scenarios are encoded in the weighting schemes used in the stacking analysis (Section 4). We assign each cluster a weight  $w_k$ , where the index  $k$  runs over all clusters in the catalog.

The simplest and most conservative scenario is that of equal weights, where we set  $w_k = 1$  for all clusters. Here we effectively assign equal relative neutrino intensity to each object in the catalog, regardless of its properties. We note that this is an unphysical scenario, and results based on this weighting scheme represent the most conservative upper bounds obtained with this analysis.

A more realistic scenario is one where the observed neutrino flux from a cluster is inversely proportional to the cluster's distance squared. In this weighting scheme, we assign weights as  $w_k = d_k^{-2}$ , where  $d_k$  is the cluster distance obtained from its redshift using the cosmological parameters from Planck (Ade et al. 2016a). We refer to this as “distance weighting” throughout the paper.

In addition to a flux that scales with  $d_k^{-2}$ , more massive clusters with longer formation histories are expected to have



higher CR content (Berezinsky et al. 1997), with the CR luminosity being proportional to the cluster mass (Fang & Olinto 2016). Our final scenario weights sources by  $w_k = M_k d_k^{-2}$ , where  $M_k$  is the source mass. We will refer to this weighting scheme as “mass weighting” throughout this paper.

Finally, for each weighting scheme, we calculate an “effective completeness” of the catalog by weighting the mass and redshift bins following the procedure described in Section 2.1. The distance weighting and mass weighting have an estimated effective completeness of  $\sim 53\%$  and  $\sim 66\%$ , respectively.

We note two caveats with respect to our effective completeness calculation. Our calculation does not extend to scenarios in which the bulk of CR acceleration is driven by sources embedded in less massive ( $10^{14} M_\odot$ ) clusters at high  $z$ . For example, reducing the minimum halo mass in our simulations from  $10^{14}$  to  $5 \times 10^{13} M_\odot$  would decrease the mass-weighted completeness to 36%. In addition, considering a cosmological evolution of source density proportional to  $(1+z)^3$  (Fang & Murase 2018) by introducing an additional weighting factor in each redshift bin would reduce the distance-weighted completeness to 0.5% and mass-weighted completeness to 2%. (The X-ray AGN typically evolve with  $(1+z)^{4.8}$ , in which the completeness is further reduced.) Models of diffuse neutrino production through large-scale structure formation are less sensitive to the contribution from low-mass halos or  $z > 1$  and are therefore suitably tested in our analysis.

### 3. Detector and Data Set

The IceCube Neutrino Observatory consists of a cubic kilometer of South Pole ice with 5160 digital optical modules (DOMs) deployed between 1450 and 2450 m below the surface in Antarctica. IceCube is composed of 86 vertical strings, with 60 DOMs per string. The DOMs consist of a photomultiplier tube and onboard readout electronics designed to detect Cherenkov light induced by charged particles that can be produced in charged-current (CC) and neutral-current (NC) neutrino interactions (Abbasi et al. 2009, 2010). These secondary particles result in either track-like (CC interactions of muon neutrinos) or cascade-like (all other CC and NC interactions) optical signatures that are recorded by DOMs. The photon counts and timing information are used to reconstruct both the energy deposition and particle direction. IceCube can detect all flavors of neutrinos and cannot discriminate between neutrinos and antineutrinos. The angular resolution achieved depends on the optical signature, with tracks yielding the best resolution, typically below  $1^\circ$  above 1 TeV (Aartsen et al. 2017a).

Due to the superior angular resolution, the analysis presented in this work uses a 9.5 yr data sample consisting exclusively of muon tracks. The data set, recorded between 2008 April and 2017 November (Aartsen et al. 2017a, 2017b), covers the full sky. The majority of the data set consists of background events induced by atmospheric neutrinos and muons created by CR air showers in the upper atmosphere. A detailed description of the data set and the related reconstruction algorithms used in this work can be found in Aartsen et al. (2014) and Abbasi et al. (2011b).

## 4. Analysis

### 4.1. Likelihood and Test Statistic

In order to search for the cumulative neutrino emission from our catalog of galaxy clusters in data dominated by atmospheric backgrounds, we perform a stacking analysis using an unbinned maximum-likelihood method (Achterberg et al. 2006; Braun et al. 2008).

The likelihood function for  $M$  stacked clusters is defined as

$$\mathcal{L}(n_s, \gamma) = \prod_i^N \left( \frac{n_s}{N} \sum_k^M \frac{r_k w_k}{\sum_j^M r_j w_j} S_i^k(\gamma) + \left( 1 - \frac{n_s}{N} \right) B_i \right), \quad (2)$$

where  $n_s$  is the number of signal events,  $\gamma$  is the spectral index of an assumed unbroken power-law spectrum that is common to all sources,  $N$  is the total number of data events,  $S_i^k$  is the signal probability distribution function (PDF) for the  $i$ th neutrino event for the  $k$ th source,  $B_i$  is the background PDF for the  $i$ th neutrino event, and  $r_k$  and  $w_k$  are stacking weights described below.

The background PDF is a function of both the reconstructed event energy,  $E_i$ , and the reconstructed event decl.,  $\delta_i$ , and is calculated by randomizing the R.A. of events in a given decl. band. The signal PDF is a weighted superposition of the signal PDFs of all sources in our selection of galaxy clusters. A potential source of astrophysical neutrinos should be distinguishable from the background due to the spatial clustering of high-energy events in its vicinity. Therefore, each  $S_i^k$  consists of a Gaussian spatial term and an energy term that favors high-energy events,

$$S_i^k = \frac{1}{2\pi\sigma_i^2} \exp\left(-\frac{|\Psi_{ik}|^2}{2\sigma_i^2}\right) \times \mathcal{E}(E_i, \delta_i, \gamma). \quad (3)$$

The term  $\Psi_{ik}$  is the angular separation between event  $i$  and source  $k$ ,  $\sigma_i^{64}$  is the angular uncertainty of event  $i$ , and  $\mathcal{E}(E_i, \delta_i, \gamma)$  is a simulated energy PDF, where  $\gamma$  is assumed to have a value between 1 and 4. Nearby clusters with extended profiles are not part of our sample; therefore, the likelihood function is independent of source extension.

The source weight  $w_k$  in Equation (2) parameterizes the relative contribution of each cluster to the total signal. It is determined by the weighting schemes described in Section 2.2. The model-independent term,  $r_k$ , depends on the detector acceptance and is determined by the effective area of the detector at the source location and the assumed neutrino spectrum. For more details, see Abbasi et al. (2022a) and Aartsen et al. (2017c).

In order to determine the number of signal events and the spectral index that best describes the data, the likelihood in Equation (2) is maximized with respect to  $n_s$  and  $\gamma$  and tested against the null hypothesis, which corresponds to the background-only scenario ( $n_s = 0$ ). For that purpose, we define a

<sup>64</sup> Only the event angular uncertainty,  $\sigma_i$ , is considered because the source angular uncertainty,  $\sigma_k$ , is known to much higher accuracy. Planck’s angular resolution is on the order of  $1'$  (Ade et al. 2016a), while IceCube’s angular resolution is energy-dependent but at least an order of magnitude less accurate (Aartsen et al. 2017a).

**Table 1**

Upper Limits at 90% CL on the Diffuse Muon Neutrino Flux of Planck SZ Galaxy Clusters after Scaling for the Effective Catalog Completeness Corresponding to Each Weighting Scheme Considered

Weighting Scheme	$\gamma = 2.0$		$\gamma = 2.5$		$\gamma = 3.0$	
	$E_0^2 \frac{dN}{dE}$	Diffuse Contribution	$E_0^2 \frac{dN}{dE}$	Diffuse Contribution	$E_0^2 \frac{dN}{dE}$	Diffuse Contribution
Equal	$5.31 \times 10^{-12}$	37%	$1.11 \times 10^{-11}$	77%	$4.70 \times 10^{-12}$	32.7%
Distance	$6.53 \times 10^{-13}$	4.5%	$8.96 \times 10^{-13}$	6.2%	$2.41 \times 10^{-13}$	1.7%
Mass	$6.12 \times 10^{-13}$	4.3%	$6.58 \times 10^{-13}$	4.6%	$2.21 \times 10^{-13}$	1.5%

**Note.** For each weighting scheme, upper limits are quoted for three  $E^{-\gamma}$  power-law spectra. The upper limits are presented in terms of the diffuse galaxy cluster flux at  $E_0 = 100$  TeV,  $E_0^2 \frac{dN}{dE}$ , as well as its relative contribution to the diffuse muon neutrino observations of Abbasi et al. (2022b) at 100 TeV. All fluxes are given in units of  $\text{TeV cm}^{-2} \text{s}^{-1} \text{sr}^{-1}$ .

test statistic (TS) as

$$\text{TS} = 2 \log \frac{\mathcal{L}(\hat{n}_s, \hat{\gamma})}{\mathcal{L}(n_s = 0)}, \quad (4)$$

where  $\hat{n}_s$  and  $\hat{\gamma}$  are the best-fit values. We note that each choice of weights will result in a different fitted  $\hat{n}_s$ ,  $\hat{\gamma}$ , and TS.

#### 4.2. Sensitivity

Before looking at the actual data, we performed an ensemble of pseudoexperiments to determine the sensitivity of the analysis. First, we generated a set of background-only pseudoexperiments by randomizing the data in R.A. For each such scramble, we used the maximum-likelihood method and calculated a corresponding TS. This allowed us to create a background-only TS distribution with 20,000 scrambles.

We then constructed hundreds of simulations where we injected pseudosignal events into the scrambled data. For a fixed number of injected events, we performed several hundred pseudoexperiments to determine the corresponding TS distribution. This process was repeated for increased numbers of pseudosignal events. We simulated the pseudosignal neutrinos according to a power-law spectrum with a given spectral index  $\gamma \in \{2.0, 2.5, 3.0\}$  and injected them at the locations of the galaxy cluster sources. The number of events injected at a given source position is weighted by the corresponding stacking weight of that source. The number of injected signal events for which the TS values exceed the median of the background-only TS distribution 90% of the time is defined as the sensitivity of the analysis for an astrophysical signal originating from galaxy clusters. Alternatively, this sensitivity corresponds to the median upper limit at a 90% confidence level (CL) that is set in an ensemble of background-only pseudoexperiments. We find that for a given weighting scheme, this analysis is most sensitive to a hard spectral index of 2.0. This is expected, as a hard spectrum is more distinguishable from the atmospheric background that follows a significantly softer spectrum (Abbasi et al. 2011b).

### 5. Results

We perform a stacking analysis on our catalog as described in Section 4 for the different weighting schemes described in Section 2.2. None of the scenarios we investigate show a significant excess of signal events over background. The best-fit number of signal events, as well as the corresponding TS value, is zero for each weighting scheme.

In order not to report overly constraining limits due to potential underfluctuations in the data, we set the upper limits

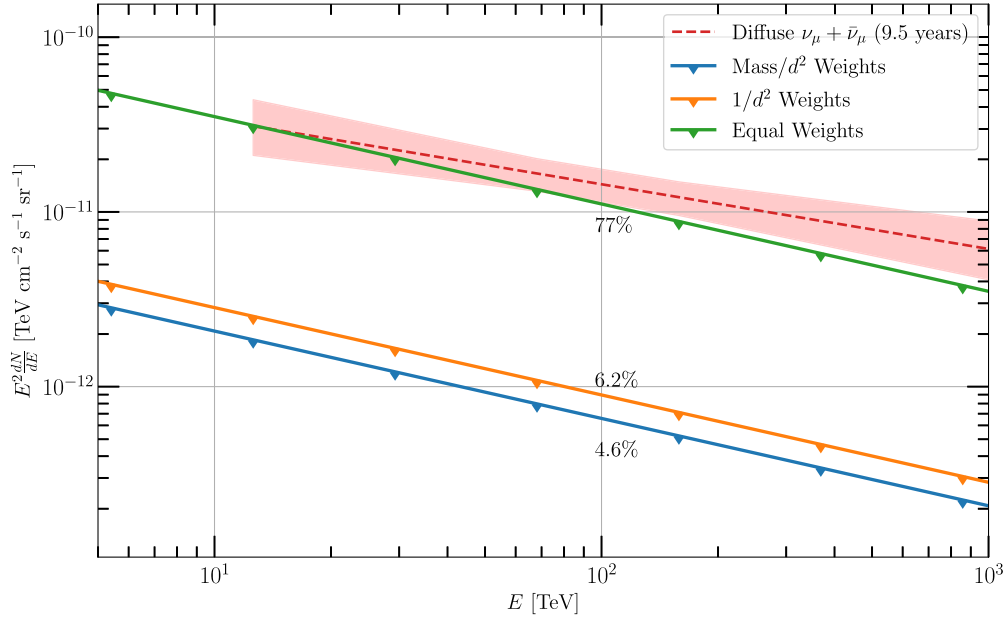
at the 90% sensitivity level described above. Table 1 shows the upper limits on the unresolved flux of galaxy clusters at 100 TeV for each weighting scenario after scaling for the effective completeness of the catalog and correcting for the 83% sky coverage of Planck.

The upper limits set in this analysis can then be compared with the diffuse muon neutrino flux measured by IceCube (Abbasi et al. 2022b) to estimate the maximum contribution of the galaxy cluster population to the diffuse observations. This fraction is also reported in Table 1 for each scenario and assumed spectral index. In addition, Figure 2 shows the upper limits on the neutrino emission from clusters for an assumed  $E^{-2.5}$  power-law spectrum. This limit is directly compared to the diffuse muon neutrino observations over the full sensitive energy range of IceCube, which have a best-fit  $E^{-2.37}$  power-law spectrum (Abbasi et al. 2022b).

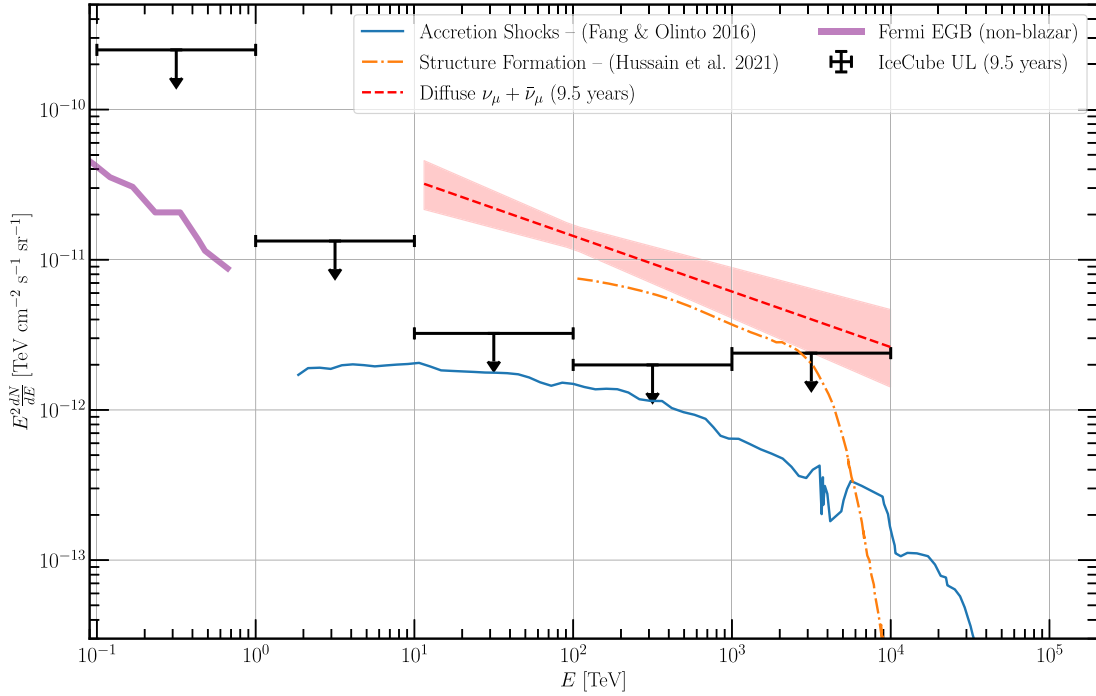
We find the equal-weighting case to provide the weakest constraints across all spectral indices. This is expected because this weighting scheme is meant to act as a check on our methods without corresponding to a realistic physical scenario. The distance and mass weighting schemes provide similar constraints to one another, which is also expected, as they are similar in terms of both the physics cases they are testing and their effective completeness. Both cases assume that the neutrino flux falls off with the cluster distance as  $d^{-2}$ . Distance weighting assumes that galaxy clusters are neutrino standard candles. On the other hand, the mass weighting assumes linear proportionality between neutrino luminosity and cluster mass. For a spectral index of 2.5, the results exclude a maximum contribution of 77% at 100 TeV from galaxy clusters assuming equal weights. Under the more realistic distance and mass weighting schemes, this contribution is constrained down to 6.2% and 4.6% at 100 TeV, respectively.

Another useful way of comparing the contribution of galaxy clusters to diffuse neutrino observations is by evaluating the upper limits in quasi-differential energy bins. We calculate the upper limits in one-decade energy bins, assuming an  $E^{-2}$  spectrum across the bin. Figure 3 shows the quasi-differential limits for the distance weighting scheme along with comparable theoretical predictions from the mass and redshift range used in this work. The IceCube upper limits obtained in this work are most constraining between 10 TeV and 1 PeV compared to the diffuse neutrino observations, where we find that the population of galaxy clusters in our mass and redshift range of interest cannot contribute to more than 9%–13% of the diffuse neutrino flux.

Our results above 100 TeV constrain the model based on magnetohydrodynamic (MHD) simulations by Hussain et al. (2021), which predict that most of the contribution to the



**Figure 2.** IceCube limits at 90% CL on the diffuse muon neutrino flux from galaxy clusters in the Planck SZ catalog (Ade et al. 2016a) for an unbroken  $E^{-2.5}$  power-law spectrum. The limits have been scaled for the completeness of the catalog for each weighting scheme considered (see text) and are plotted for the central 90% of signal energies that contribute to the sensitivity. We exclude galaxy clusters from the Planck SZ catalog as the sole sources responsible for the diffuse muon neutrino observations in Abbasi et al. (2022b), for all weighting schemes considered, with the fractional contribution of galaxy clusters at 100 TeV indicated in the figure (77%, 6.2%, and 4.6% for equal, distance, and mass weights, respectively). Constraints for other spectra are presented in Table 1.



**Figure 3.** Quasi-differential upper limits at 90% CL on the total neutrino flux from galaxy clusters in one-decade energy bins for the distance weighting scheme. The limits have been scaled to account for the completeness of the catalog. The blue solid line shows the model prediction from Fang & Olinto (2016) in which accretion shocks in galaxy clusters are responsible for CR acceleration. The orange dashed-dotted line shows the total neutrino prediction from an updated MHD simulation of the aforementioned scenario (Hussain et al. 2021) assuming a CR injection spectrum of 1.5, a kinetic energy conversion rate of 0.5%, and no source evolution. The nonblazar contribution to the EGB observed by Fermi-LAT (Ackermann et al. 2015b) is shown as the thick purple line. The IceCube diffuse muon neutrino observations of Abbasi et al. (2022b) are indicated by the red dashed line and red band.

diffuse neutrino flux can be attributed to clusters with masses above  $10^{14} M_{\odot}$ . For the aforementioned model, our limits exclude a CR injection spectrum of 1.5 and a conservative energy conversion rate of 0.5%. Our limits are robust between 100 TeV and 1 PeV to the choice of the injection spectrum and

maximum CR energy. These conclusions can change for a different choice of kinetic energy conversion rates and assumptions about source evolution. We note that certain models of structure formation followed by hadronic interactions in galaxy clusters suggest that the total flux from clusters

is indeed very low and not able to explain more than a few percent of the total diffuse flux (Zandanel et al. 2015; Fang & Olinto 2016). Our analysis is not sensitive enough to probe such models. As explained in Section 2.2, models that assume AGN as the embedded sources of CRs in clusters (Fang & Murase 2018) are not constrained using the mass range of clusters tested in this work.

## 6. Conclusions

In this work, we presented a search for neutrinos produced by a large catalog of galaxy clusters, which are expected to produce neutrinos through embedded sources, accretion shocks, or both. We performed a stacking analysis with 1094 SZ-selected galaxy clusters from Planck using 9.5 yr of muon-track IceCube data. Three different weighting schemes were investigated, i.e., equal weights, distance weights ( $1/d^2$ ), and mass weights ( $M/d^2$ ). We find no evidence for neutrino emission in any of the scenarios considered. Assuming an unbroken  $E^{-\gamma}$  power-law flux common among all galaxy clusters, we compute upper limits at 90% CL on the diffuse neutrino flux from galaxy clusters with masses between  $10^{14}$  and  $10^{15} M_{\odot}$  and a redshift between 0.01 and 2 using a (simulated and extrapolated in  $z$ ) complete catalog of galaxy clusters. We constrain the galaxy cluster contribution to the diffuse muon neutrino observations of Abbasi et al. (2022b) at 100 TeV. In particular, for  $\gamma=2.5$ , galaxy clusters can contribute no more than 67%, 6.2%, and 4.6% for the equal, distance, and mass weighting scenarios, respectively.































We also compute quasi-differential limits at 90% CL on the diffuse neutrino flux from galaxy clusters. These limits exclude the MHD model of Hussain et al. (2021) as neutrino production mechanisms in galaxy clusters. Accretion shock model predictions by Zandanel et al. (2015) and Fang & Olinto (2016) are not constrained by our limits, making our results consistent with scenarios in which accretion shocks make a subdominant contribution to the diffuse neutrino flux (Murase & Waxman 2016).

An absence of GeV–TeV gamma rays from nearby clusters, along with our new IceCube limits, constrains the shock acceleration efficiencies in galaxy clusters. Galaxy clusters have long been proposed as the single unified solution to explain the diffuse fluxes of UHECRs, neutrinos, and gamma rays (Fang & Murase 2018). Our results encourage a revisiting of the multimessenger connections between different classes of these high-energy particles. The next generation of observatories, such as IceCube Gen-2 (Aartsen et al. 2021), CTA (Pérez-Romero 2022), and AMEGO-X (Fleischhack 2021), offers a promising prospect for the detection of smoking-gun MeV–PeV multimessenger signatures of CR acceleration in galaxy clusters.

The IceCube Collaboration acknowledges the significant contributions made to this manuscript by Mehr Un Nisa, Andrew Ludwig, and Srinivasan Raghunathan. We also acknowledge support from: USA - US National Science Foundation Office of Polar Programs, US National Science Foundation Physics Division, US National Science Foundation EPSCoR, Wisconsin Alumni Research Foundation, Center for High Throughput Computing (CHTC) at the University of Wisconsin–Madison, Open Science Grid (OSG), Extreme Science and Engineering Discovery Environment (XSEDE), the Frontera computing project at the Texas Advanced





















































Computing Center, US Department of Energy National Energy Research Scientific Computing Center, the particle astrophysics research computing center at the University of Maryland, Institute for Cyber-Enabled Research at Michigan State University, and the astroparticle physics computational facility at Marquette University; Belgium - Fonds for Scientific Research (FRS-FNRS and FWO), FWO Odysseus and Big Science programmes, and Belgian Federal Science Policy Office (Belspo); Germany - Bundesministerium für Bildung und Forschung (BMBF), Deutsche Forschungsgemeinschaft (DFG), Helmholtz Alliance for Astroparticle Physics (HAP), Initiative and Networking Fund of the Helmholtz Association, Deutsches Elektronen Synchrotron (DESY), and High Performance Computing cluster of the RWTH Aachen; Sweden - Swedish Research Council, Swedish Polar Research Secretariat, Swedish National Infrastructure for Computing (SNIC), and Knut and Alice Wallenberg Foundation; Australia - Australian Research Council; Canada - Natural Sciences and Engineering Research Council of Canada, Calcul Québec, Compute Ontario, Canada Foundation for Innovation, West-Grid, and Compute Canada; Denmark - Villum Fonden and Carlsberg Foundation; New Zealand - Marsden Fund; Japan - Japan Society for Promotion of Science (JSPS) and Institute for Global Prominent Research (IGPR) of Chiba University; Korea - National Research Foundation of Korea (NRF); Switzerland - Swiss National Science Foundation (SNSF); United Kingdom - Department of Physics, University of Oxford.




## ORCID iDs

R. Abbasi  <https://orcid.org/0000-0001-6141-4205>  
M. Ackermann  <https://orcid.org/0000-0001-8952-588X>  
J. A. Aguilar  <https://orcid.org/0000-0003-2252-9514>  
M. Ahlers  <https://orcid.org/0000-0003-0709-5631>  
J. M. Alameddine  <https://orcid.org/0000-0002-9534-9189>  
A. A. Alves, Jr.  <https://orcid.org/0000-0003-0073-3231>  
G. Anton  <https://orcid.org/0000-0003-2039-4724>  
C. Argüelles  <https://orcid.org/0000-0003-4186-4182>  
Y. Ashida  <https://orcid.org/0000-0003-4136-2086>  
A. Balagopal V.  <https://orcid.org/0000-0001-5367-8876>  
S. W. Barwick  <https://orcid.org/0000-0003-2050-6714>  
V. Basu  <https://orcid.org/0000-0002-9528-2009>  
J. J. Beatty  <https://orcid.org/0000-0003-0481-4952>  
J. Becker Tjus  <https://orcid.org/0000-0002-1748-7367>  
J. Beise  <https://orcid.org/0000-0002-7448-4189>  
C. Bellenghi  <https://orcid.org/0000-0001-8525-7515>  
S. BenZvi  <https://orcid.org/0000-0001-5537-4710>  
E. Bernardini  <https://orcid.org/0000-0003-3108-1141>  
D. Z. Besson  <https://orcid.org/0000-0001-6733-963X>  
E. Blaufuss  <https://orcid.org/0000-0001-5450-1757>  
S. Blot  <https://orcid.org/0000-0003-1089-3001>  
J. Y. Book  <https://orcid.org/0000-0001-6687-5959>  
S. Böser  <https://orcid.org/0000-0002-5918-4890>  
O. Botner  <https://orcid.org/0000-0001-8588-7306>  
F. Bradascio  <https://orcid.org/0000-0002-7750-5256>  
S. Bron  <https://orcid.org/0000-0002-6305-3041>  
M. A. Campana  <https://orcid.org/0000-0003-4162-5739>  
C. Chen  <https://orcid.org/0000-0002-8139-4106>  
Z. Chen  <https://orcid.org/0000-0002-2813-7688>  
D. Chirkin  <https://orcid.org/0000-0003-4911-1345>  
B. A. Clark  <https://orcid.org/0000-0003-4089-2245>  
K. Clark  <https://orcid.org/0000-0003-2467-6825>  
A. Coleman  <https://orcid.org/0000-0003-1510-1712>



- G. H. Collin  <https://orcid.org/0000-0003-1032-6496>  
J. M. Conrad  <https://orcid.org/0000-0002-6393-0438>  
P. Coppin  <https://orcid.org/0000-0001-6869-1280>  
P. Correa  <https://orcid.org/0000-0002-1158-6735>  
D. F. Cowen  <https://orcid.org/0000-0003-4738-0787>  
R. Cross  <https://orcid.org/0000-0003-0081-8024>  
P. Dave  <https://orcid.org/0000-0002-3879-5115>  
C. De Clercq  <https://orcid.org/0000-0001-5266-7059>  
J. J. DeLaunay  <https://orcid.org/0000-0001-5229-1995>  
D. Delgado López  <https://orcid.org/0000-0002-4306-8828>  
H. Dembinski  <https://orcid.org/0000-0003-3337-3850>  
A. Desai  <https://orcid.org/0000-0001-7405-9994>  
P. Desiati  <https://orcid.org/0000-0001-9768-1858>  
K. D. de Vries  <https://orcid.org/0000-0002-9842-4068>  
G. de Wasseige  <https://orcid.org/0000-0002-1010-5100>  
T. DeYoung  <https://orcid.org/0000-0003-4873-3783>  
A. Diaz  <https://orcid.org/0000-0001-7206-8336>  
J. C. Díaz-Vélez  <https://orcid.org/0000-0002-0087-0693>  
H. Dujmovic  <https://orcid.org/0000-0003-1891-0718>  
M. A. DuVernois  <https://orcid.org/0000-0002-2987-9691>  
P. Eller  <https://orcid.org/0000-0001-6354-5209>  
K. L. Fan  <https://orcid.org/0000-0002-8246-4751>  
A. R. Fazely  <https://orcid.org/0000-0002-6907-8020>  
A. Fedynitch  <https://orcid.org/0000-0003-2837-3477>  
A. T. Fienberg  <https://orcid.org/0000-0002-9472-3597>  
C. Finley  <https://orcid.org/0000-0003-3350-390X>  
D. Fox  <https://orcid.org/0000-0002-3714-672X>  
A. Franckowiak  <https://orcid.org/0000-0002-5605-2219>  
P. Fürst  <https://orcid.org/0000-0002-7951-8042>  
T. K. Gaisser  <https://orcid.org/0000-0003-4717-6620>  
J. Gallagher  <https://orcid.org/0000-0001-8608-0408>  
E. Ganster  <https://orcid.org/0000-0003-4393-6944>  
A. Garcia  <https://orcid.org/0000-0002-8186-2459>  
S. Garrappa  <https://orcid.org/0000-0003-2403-4582>  
A. Ghadimi  <https://orcid.org/0000-0002-6350-6485>  
C. Glaser  <https://orcid.org/0000-0001-5998-2553>  
T. Glauch  <https://orcid.org/0000-0003-1804-4055>  
T. Glüsenkamp  <https://orcid.org/0000-0002-2268-9297>  
S. Goswami  <https://orcid.org/0000-0002-0373-9770>  
T. Grégoire  <https://orcid.org/0000-0001-8711-1456>  
S. Griswold  <https://orcid.org/0000-0002-7321-7513>  
P. Gutjahr  <https://orcid.org/0000-0001-7980-7285>  
A. Hallgren  <https://orcid.org/0000-0001-7751-4489>  
L. Halve  <https://orcid.org/0000-0003-2237-6714>  
F. Halzen  <https://orcid.org/0000-0001-6224-2417>  
A. Haungs  <https://orcid.org/0000-0002-9638-7574>  
K. Helbing  <https://orcid.org/0000-0003-2072-4172>  
F. Henningsen  <https://orcid.org/0000-0002-0680-6588>  
C. Hill  <https://orcid.org/0000-0003-0647-9174>  
T. Huber  <https://orcid.org/0000-0002-6515-1673>  
K. Hultqvist  <https://orcid.org/0000-0003-0602-9472>  
N. Iovine  <https://orcid.org/0000-0001-7965-2252>  
G. S. Japaridze  <https://orcid.org/0000-0002-7000-5291>  
M. Jin  <https://orcid.org/0000-0003-0487-5595>  
B. J. P. Jones  <https://orcid.org/0000-0003-3400-8986>  
D. Kang  <https://orcid.org/0000-0002-5149-9767>  
W. Kang  <https://orcid.org/0000-0003-3980-3778>  
A. Kappes  <https://orcid.org/0000-0003-1315-3711>  
T. Karg  <https://orcid.org/0000-0003-3251-2126>  
M. Karl  <https://orcid.org/0000-0003-2475-8951>  
A. Karle  <https://orcid.org/0000-0001-9889-5161>  
U. Katz  <https://orcid.org/0000-0002-7063-4418>  
M. Kauer  <https://orcid.org/0000-0003-1830-9076>  
J. L. Kelley  <https://orcid.org/0000-0002-0846-4542>  
A. Kheirandish  <https://orcid.org/0000-0001-7074-0539>  
S. R. Klein  <https://orcid.org/0000-0003-2841-6553>  
A. Kochocki  <https://orcid.org/0000-0003-3782-0128>  
R. Koirala  <https://orcid.org/0000-0002-7735-7169>  
H. Kolanoski  <https://orcid.org/0000-0003-0435-2524>  
L. Köpke  <https://orcid.org/0000-0001-8530-6348>  
C. Kopper  <https://orcid.org/0000-0001-6288-7637>  
D. J. Koskinen  <https://orcid.org/0000-0002-0514-5917>  
P. Koundal  <https://orcid.org/0000-0002-5917-5230>  
M. Kovacevich  <https://orcid.org/0000-0002-5019-5745>  
M. Kowalski  <https://orcid.org/0000-0001-8594-8666>  
E. Kun  <https://orcid.org/0000-0003-2769-3591>  
N. Kurahashi  <https://orcid.org/0000-0003-1047-8094>  
C. Lagunas Gualda  <https://orcid.org/0000-0002-9040-7191>  
M. J. Larson  <https://orcid.org/0000-0002-6996-1155>  
F. Lauber  <https://orcid.org/0000-0001-5648-5930>  
J. P. Lazar  <https://orcid.org/0000-0003-0928-5025>  
K. Leonard  <https://orcid.org/0000-0002-8795-0601>  
A. Leszczyńska  <https://orcid.org/0000-0003-0935-6313>  
Q. R. Liu  <https://orcid.org/0000-0003-3379-6423>  
E. Lohfink  <https://orcid.org/0000-0003-3248-5682>  
L. Lu  <https://orcid.org/0000-0003-3175-7770>  
F. Lucarelli  <https://orcid.org/0000-0002-9558-8788>  
A. Ludwig  <https://orcid.org/0000-0001-9038-4375>  
W. Luszczak  <https://orcid.org/0000-0003-3085-0674>  
Y. Lyu  <https://orcid.org/0000-0002-2333-4383>  
W. Y. Ma  <https://orcid.org/0000-0003-1251-5493>  
J. Madsen  <https://orcid.org/0000-0003-2415-9959>  
I. C. Mariş  <https://orcid.org/0000-0002-5771-1124>  
R. Maruyama  <https://orcid.org/0000-0003-2794-512X>  
F. McNally  <https://orcid.org/0000-0002-0785-2244>  
K. Meagher  <https://orcid.org/0000-0003-3967-1533>  
M. Meier  <https://orcid.org/0000-0002-9483-9450>  
S. Meighen-Berger  <https://orcid.org/0000-0001-6579-2000>  
T. Montaruli  <https://orcid.org/0000-0001-5014-2152>  
R. W. Moore  <https://orcid.org/0000-0003-4160-4700>  
M. Moulai  <https://orcid.org/0000-0001-7909-5812>  
R. Naab  <https://orcid.org/0000-0003-2512-466X>  
R. Nagai  <https://orcid.org/0000-0001-7503-2777>  
J. Necker  <https://orcid.org/0000-0003-0280-7484>  
H. Niederhausen  <https://orcid.org/0000-0002-9566-4904>  
M. U. Nisa  <https://orcid.org/0000-0002-6859-3944>  
S. C. Nowicki  <https://orcid.org/0000-0003-2497-8057>  
A. Obertacke Pollmann  <https://orcid.org/0000-0002-2492-043X>  
B. Oeyen  <https://orcid.org/0000-0003-2940-3164>  
E. O'Sullivan  <https://orcid.org/0000-0003-1882-8802>  
H. Pandya  <https://orcid.org/0000-0002-6138-4808>  
N. Park  <https://orcid.org/0000-0002-4282-736X>  
E. N. Paudel  <https://orcid.org/0000-0001-9276-7994>  
L. Paul  <https://orcid.org/0000-0001-7929-810X>  
C. Pérez de los Heros  <https://orcid.org/0000-0002-2084-5866>  
J. Peterson  <https://orcid.org/0000-0002-7985-1443>  
A. Pizzuto  <https://orcid.org/0000-0002-8466-8168>  
M. Plum  <https://orcid.org/0000-0001-8691-242X>  
A. Porcelli  <https://orcid.org/0000-0002-3220-6295>  
C. Raab  <https://orcid.org/0000-0001-9921-2668>  
M. Rameez  <https://orcid.org/0000-0001-5023-5631>  
A. Rehman  <https://orcid.org/0000-0001-7616-5790>

P. Reichherzer  <https://orcid.org/0000-0003-4513-8241>  
 E. Resconi  <https://orcid.org/0000-0003-0705-2770>  
 S. Reusch  <https://orcid.org/0000-0002-7788-628X>  
 W. Rhode  <https://orcid.org/0000-0003-2636-5000>  
 B. Riedel  <https://orcid.org/0000-0002-9524-8943>  
 M. Rongen  <https://orcid.org/0000-0002-7057-1007>  
 C. Rott  <https://orcid.org/0000-0002-6958-6033>  
 D. Ryckbosch  <https://orcid.org/0000-0002-8759-7553>  
 D. Rysewyk Cantu  <https://orcid.org/0000-0002-3612-6129>  
 I. Safa  <https://orcid.org/0000-0001-8737-6825>  
 D. Salazar-Gallegos  <https://orcid.org/0000-0002-9312-9684>  
 A. Sandroch  <https://orcid.org/0000-0002-6779-1172>  
 M. Santander  <https://orcid.org/0000-0001-7297-8217>  
 S. Sarkar  <https://orcid.org/0000-0002-1206-4330>  
 S. Sarkar  <https://orcid.org/0000-0002-3542-858X>  
 K. Satalecka  <https://orcid.org/0000-0002-7669-266X>  
 H. Schieler  <https://orcid.org/0000-0002-2637-4778>  
 S. Schindler  <https://orcid.org/0000-0001-5507-8890>  
 A. Schneider  <https://orcid.org/0000-0002-0895-3477>  
 J. Schneider  <https://orcid.org/0000-0001-7752-5700>  
 F. G. Schröder  <https://orcid.org/0000-0001-8495-7210>  
 L. Schumacher  <https://orcid.org/0000-0001-8945-6722>  
 S. Scalfani  <https://orcid.org/0000-0001-9446-1219>  
 A. Sharma  <https://orcid.org/0000-0001-5397-6777>  
 M. Silva  <https://orcid.org/0000-0001-6940-8184>  
 B. Smithers  <https://orcid.org/0000-0003-1273-985X>  
 J. Soedingrekso  <https://orcid.org/0000-0003-1011-2797>  
 D. Soldin  <https://orcid.org/0000-0003-3005-7879>  
 G. M. Spiczak  <https://orcid.org/0000-0002-0030-0519>  
 C. Spiering  <https://orcid.org/0000-0001-7372-0074>  
 R. Stein  <https://orcid.org/0000-0003-2434-0387>  
 J. Stettner  <https://orcid.org/0000-0003-1042-3675>  
 T. Stezelberger  <https://orcid.org/0000-0003-2676-9574>  
 T. Stuttaf  <https://orcid.org/0000-0001-7944-279X>  
 G. W. Sullivan  <https://orcid.org/0000-0002-2585-2352>  
 I. Taboada  <https://orcid.org/0000-0003-3509-3457>  
 S. Ter-Antonyan  <https://orcid.org/0000-0002-5788-1369>  
 W. G. Thompson  <https://orcid.org/0000-0003-2988-7998>  
 K. Tollefson  <https://orcid.org/0000-0001-9725-1479>  
 S. Toscano  <https://orcid.org/0000-0002-1860-2240>  
 A. Tretin  <https://orcid.org/0000-0003-0350-3597>  
 C. F. Tung  <https://orcid.org/0000-0001-6920-7841>  
 A. Turcati  <https://orcid.org/0000-0002-8050-7869>  
 M. A. Unland Elorrieta  <https://orcid.org/0000-0002-6124-3255>  
 N. Valtonen-Mattila  <https://orcid.org/0000-0002-1830-098X>  
 J. Vandenbroucke  <https://orcid.org/0000-0002-9867-6548>  
 N. van Eijndhoven  <https://orcid.org/0000-0001-5558-3328>  
 J. van Santen  <https://orcid.org/0000-0002-2412-9728>  
 S. Verpoest  <https://orcid.org/0000-0002-3031-3206>  
 C. Walck  <https://orcid.org/0000-0002-4188-9219>  
 T. B. Watson  <https://orcid.org/0000-0002-8631-2253>  
 C. Weaver  <https://orcid.org/0000-0003-2385-2559>  
 J. Weldert  <https://orcid.org/0000-0002-3709-2354>  
 C. Wendt  <https://orcid.org/0000-0001-8076-8877>  
 N. Whitehorn  <https://orcid.org/0000-0002-3157-0407>  
 C. H. Wiebusch  <https://orcid.org/0000-0002-6418-3008>  
 M. Wolf  <https://orcid.org/0000-0001-9991-3923>

S. Yoshida  <https://orcid.org/0000-0003-2480-5105>  
 T. Yuan  <https://orcid.org/0000-0002-7041-5872>  
 Z. Zhang  <https://orcid.org/0000-0002-7347-283X>

## References

- Aab, A., Abreu, P., Aglietta, M., et al. 2017, *JCAP*, **04**, 038  
 Aartsen, M., Ackermann, M., Adams, J., et al. 2018a, *Sci*, **361**, 147  
 Aartsen, M., Ackermann, M., Adams, J., et al. 2018b, *Sci*, **361**, eaat1378  
 Aartsen, M. G., Abbasi, R., Abdou, Y., et al. 2013, *ApJ*, **779**, 132  
 Aartsen, M. G., Abbasi, R., Ackermann, M., et al. 2014, *JINST*, **9**, P03009  
 Aartsen, M. G., Abbasi, R., Ackermann, M., et al. 2021, *JPhG*, **48**, 060501  
 Aartsen, M. G., Abraham, K., Ackermann, M., et al. 2017a, *ApJ*, **835**, 151  
 Aartsen, M. G., Abraham, K., Ackermann, M., et al. 2017c, *ApJ*, **835**, 45  
 Aartsen, M. G., Ackermann, M., Adams, J., et al. 2017b, *APh*, **92**, 30  
 Aartsen, M. G., Ackermann, M., Adams, J., et al. 2020a, *PhRvL*, **125**, 121104  
 Aartsen, M. G., Ackermann, M., Adams, J., et al. 2020b, *PhRvL*, **124**, 051103  
 Abbasi, R., Abdou, Y., Abu-Zayyad, T., et al. 2010, *NIMPA*, **618**, 139  
 Abbasi, R., Abdou, Y., Abu-Zayyad, T., et al. 2011a, *ApJ*, **732**, 18  
 Abbasi, R., Abdou, Y., Abu-Zayyad, T., et al. 2011b, *PhRvD*, **83**, 012001  
 Abbasi, R., Ackermann, M., Adams, J., et al. 2009, *NIMPA*, **601**, 294  
 Abbasi, R., Ackermann, M., Adams, J., et al. 2022a, *ApJ*, **926**, 59  
 Abbasi, R., Ackermann, M., Adams, J., et al. 2022b, *ApJ*, **928**, 50  
 Abramowski, A., Acero, F., Aharonian, F., et al. 2012, *ApJ*, **750**, 123  
 Abu-Zayyad, T., Aida, R., Allen, M., et al. 2013, *ApJL*, **768**, L1  
 Acciari, V. A., Ansoldi, S., Antonelli, L. A., et al. 2018, *PDU*, **22**, 38  
 Achterberg, A., Ackermann, M., Adams, J., et al. 2006, *APh*, **26**, 282  
 Ackermann, M., Ajello, M., Albert, A., et al. 2015a, *JCAP*, **09**, 008  
 Ackermann, M., Ajello, M., Albert, A., et al. 2015b, *ApJ*, **799**, 86  
 Ade, P. A. R., Aghanim, N., Arnaud, M., et al. 2016a, *A&A*, **594**, A27  
 Ade, P. A. R., Aghanim, N., Arnaud, M., et al. 2016b, *A&A*, **594**, A24  
 Alonso, D., Louis, T., Bull, P., & Ferreira, P. G. 2016, *PhRvD*, **94**, 043522  
 Arlen, T., Aune, T., Beilicke, M., et al. 2012, *ApJ*, **757**, 123  
 Arnaud, M., Pratt, G. W., Piffaretti, R., et al. 2010, *A&A*, **517**, A92  
 Berezhinsky, V. S., Blasi, P., & Ptuskin, V. S. 1997, *ApJ*, **487**, 529  
 Blandford, R., & Eichler, D. 1987, *PhR*, **154**, 1  
 Braun, J., Dumm, J., De Palma, F., et al. 2008, *APh*, **29**, 299  
 Carlstrom, J. E., Holder, G. P., & Reese, E. D. 2002, *ARA&A*, **40**, 643  
 Dutson, K. L., White, R. J., Edge, A. C., Hinton, J. A., & Hogan, M. T. 2013, *MNRAS*, **429**, 2069  
 Enßlin, T., Pfrommer, C., Miniati, F., & Subramanian, K. 2011, *A&A*, **527**, A99  
 Fang, K., & Murase, K. 2018, *NatPh*, **14**, 396  
 Fang, K., & Olinto, A. V. 2016, *ApJ*, **828**, 37  
 Fleischhack, H. 2021, PoS, *ICRC2021*, 649  
 Huber, B., Tchermine, C., Eckert, D., et al. 2013, *A&A*, **560**, A64  
 Hussain, S., Alves Batista, R., de Gouveia Dal Pino, E. M., & Dolag, K. 2021, *MNRAS*, **507**, 1762  
 Hussain, S., Batista, R. A., Pino, E. M. D. G. D., & Dolag, K. 2022, *arXiv:2203.01260*  
 Inoue, S., Sigl, G., Miniati, F., & Armengaud, E. 2007, in Proc. of the 30th Int. Cosmic Ray Conf., Ultrahigh energy cosmic rays as heavy nuclei from cluster accretion shocks, 4, ed. R. Caballero et al. (Universidad Nacional Autónoma de México: Mexico City), 555  
 Miniati, F., Ryu, D., Kang, H., et al. 2000, *ApJ*, **542**, 608  
 Murase, K., Inoue, S., & Nagataki, S. 2008, *ApJL*, **689**, L105  
 Murase, K., Mészáros, P., & Zhang, B. 2009, *PhRvD*, **79**, 103001  
 Murase, K., & Waxman, E. 2016, *PhRvD*, **94**, 103006  
 Nagai, D., Kravtsov, A. V., & Vikhlinin, A. 2007, *ApJ*, **668**, 1  
 Pérez-Romero, J. 2022, *PoS, ICRC2021*, 546  
 Raghunathan, S., Whitehorn, N., Alvarez, M. A., et al. 2022, *ApJ*, **926**, 172  
 Ryu, D., Kang, H., Hallman, E., & Jones, T. W. 2003, *ApJ*, **593**, 599  
 Stecker, F. W., Done, C., Salamon, M. H., & Sommers, P. 1991, *PhRvL*, **66**, 2697  
 Tamborra, I., Ando, S., & Murase, K. 2014, *JCAP*, **09**, 043  
 Tinker, J. L., Robertson, B. E., Kravtsov, A. V., et al. 2010, *ApJ*, **724**, 878  
 Wiener, J., & Zweibel, E. G. 2019, *MNRAS*, **488**, 280  
 Winter, W. 2013, *PhRvD*, **88**, 083007  
 Zandanel, F., Tamborra, I., Gabici, S., & Ando, S. 2015, *A&A*, **578**, A32